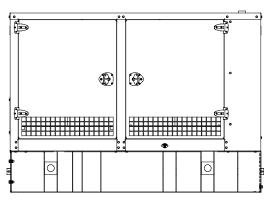
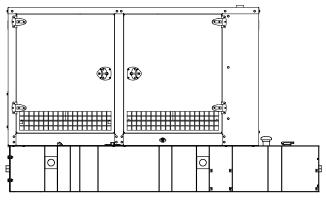
Industrial Generator Set Accessories

KOHLER. Power Systems





Enclosure with Standard Subbase Fuel Tank



Enclosure with State Code Subbase Fuel Tank

Available Approvals and Listings

- UL 2200 Listing
- 🔲 CSA Certified
- BC Seismic Certification *
- California OSHPD Approval *
- CUL Listing (fuel tanks only)

NOTE: Some models may have limited third-party approvals; see your local distributor for details.

* Requires a state code subbase fuel tank selection.

Applicable to the following: 40REOZJC 50/60REOZJD 80/100/150/200REOZJF 125/180REOZJG 230-275REOZJE 300REOZJ

Weather Enclosure Standard Features

- Internal-mounted silencer and flexible exhaust connector.
- Lift base or tank-mounted, steel construction with hinged doors.
- Fade-, scratch-, and corrosion-resistant Kohler[®] Power Armor[™] automotive-grade textured finish.
- Enclosure has four access doors which allow for easy maintenance.
- Lockable, flush-mounted door latches.
- Vertical air inlet and outlet discharge to redirect air and reduce noise.
- Enclosure has a 241 kph (150 mph) wind load rating.

Sound Enclosure Standard Features

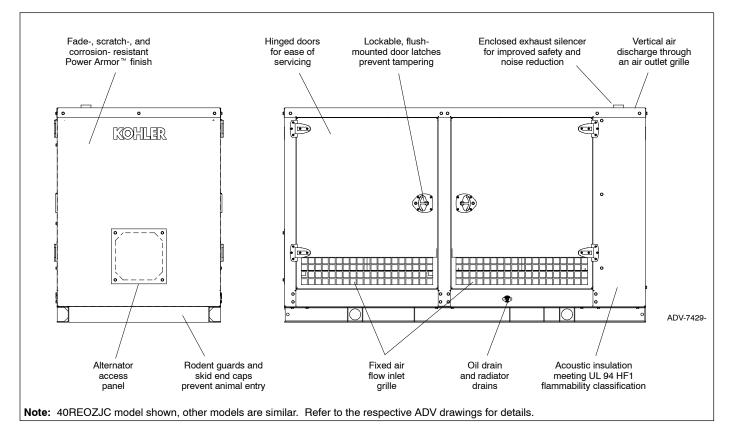
- Includes all of the weather enclosure features with the addition of acoustic insulation material.
- Lift base or tank-mounted, steel or aluminum construction with hinged doors. Aluminum enclosures are recommended for high humidity and/or high salt/ coastal regions.
- Acoustic insulation that meets UL 94 HF1 flammability classification and repels moisture absorption.
- Sound-attenuated enclosure that uses up to 51 mm (2 in.) of acoustic insulation.

Subbase Fuel Tank Features

- The fuel tank has a Power Armor Plus[™] textured epoxy-based rubberized coating.
- The above-ground rectangular secondary containment tank mounts directly to the generator set, below the generator set skid (subbase).
- Both the inner and outer tanks have emergency relief vents.
- Flexible fuel lines are provided with subbase fuel tank selection.
- The secondary containment generator set base tank meets UL 142 tank requirements. The inner (primary) tank is sealed inside the outer (secondary) tank. The outer tank contains the fuel if the inner tank leaks or ruptures.
- State tanks with varying capacities are an available option. Florida Dept. of Environmental Protection (FDEP) File No. EQ-634 approved.

Weather/Sound Enclosure and Subbase Fuel Tank Package

Weather and Sound Enclosure



Enclosure Features

- Available in steel (14 gauge) formed panel, solid construction. Preassembled package offering corrosion resistant, dent resilient structure mounting directly to lift base or fuel tank.
- Power Armor[™] automotive-grade finish resulting in advanced corrosion and abrasion protection as well as enhanced edge coverage and color retention.
- Internal exhaust silencer offering maximum component life and operator safety.

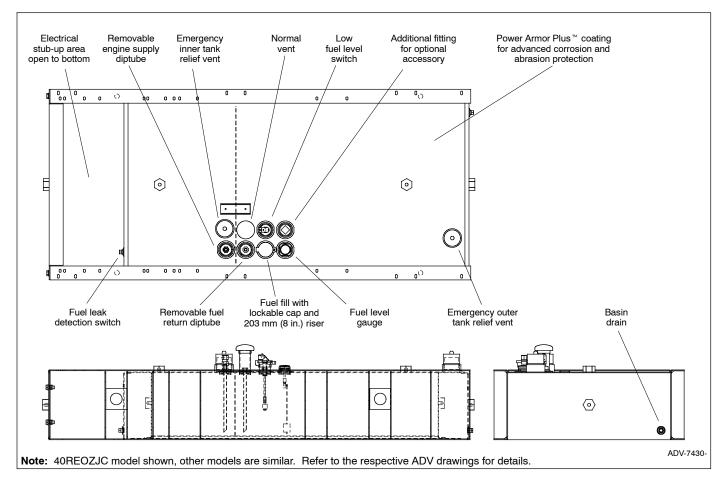
NOTE: Installing an additional length of exhaust tail pipe may increase backpressure levels. Please refer to the generator set spec sheet for the maximum backpressure value.

- Interchangeable modular panel construction. Allows complete serviceability or replacement without compromising enclosure design.
- Cooling/combustion air intake with a horizontal air inlet. Sized for maximum cooling airflow.
- Service access. Multi-personnel doors for easy access to generator set control and servicing of the fuel fill, fuel gauge, oil fill, and battery.
- Cooling air discharge. Weather protective design featuring a vertical air discharge outlet grille. Redirects cooling air up and above enclosure to reduce ambient noise.

Additional Sound Enclosure Features

- Available in steel (14 gauge) or aluminum 3.2 mm (0.125 in.) formed panel, solid construction.
- Sound-attenuated design. Acoustic insulation UL 94 HF1 listed for flame resistance offering up to 51 mm (2 in.) mechanically restrained acoustic insulation.
- Cooling air discharge. The sound enclosures include acoustic insulation with urethane film.
- Snow package enclosure is designed to meet NFPA 110 requirement to -20°C (-4°F).

Subbase Fuel Tank



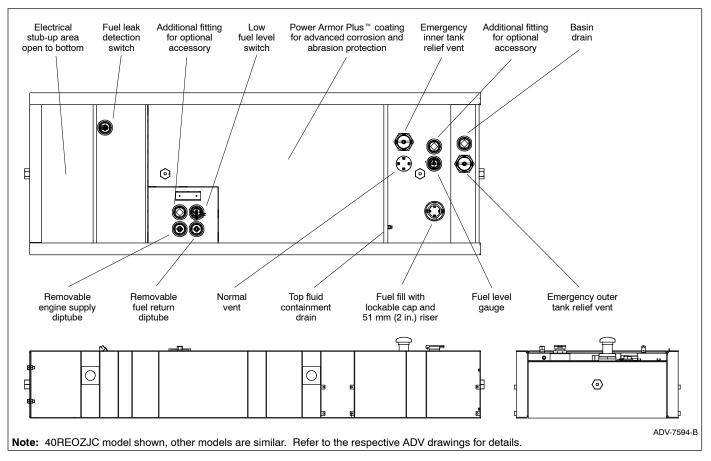
Standard Subbase Fuel Tank Features

- Extended operation. Usable tank capacity offers full load standby operation of up to 72 hours.
- Power Armor Plus[™] textured epoxy-based rubberized coating that creates an ultra-thick barrier between the tank and harsh environmental conditions like humidity, saltwater, and extreme temperatures, and provides advanced corrosion and abrasion protection.
- UL listed. Secondary containment generator set base tank meeting UL 142 requirements.
- NFPA compliant. Designed to comply with the installation standards of NFPA 30 and NFPA 37.
- Integral external lift lugs. Enables crane with spreader-bar lifting of the complete package (empty tank, mounted generator set, and enclosure) to ensure safety.

- Emergency pressure relief vents. Vents ensure adequate venting of the inner and outer tank under extreme pressure and/or emergency conditions.
- Normal vent with cap. Vent is raised above lockable fuel fill.
- Low fuel level switch. Annunciates a 50% low fuel level condition at generator set control.
- Leak detection switch. Annunciates a contained primary tank fuel leak condition at generator set control.
- Electrical stub-up.

NOTE: For IBC Seismic Certification and/or California OSHPD Approval, see State Code Subbase Fuel Tank.

State Code Subbase Fuel Tank



State Code Subbase Fuel Tank Features

• State tank designed to comply with the installation standards of the Florida Dept. of Environmental Protection (FDEP) File No. EQ-634.

State Code Subbase Fuel Tank Options

Bottom Clearance

□ I-beams, provides 106 mm (4.2 in.) of ground clearance

Fuel in Basin Options

Fuel in basin switch, Florida Dept. of Environmental Protection (FDEP) File No. EQ-682 approved

Fuel Fill Options

- Fill pipe extension to within 152 mm (6 in.) of bottom of fuel tank.
- □ 18.9 L (5 gallon) spill containment with 95% shutoff
- 18.9 L (5 gallon) spill containment
- 18.9 L (5 gallon) spill containment fill to within 152 mm (6 in.) of bottom of fuel tank
- 28.4 L (7.5 gallon) spill containment, Florida Dept. of Environmental Protection (FDEP) File No. EQ-345 approved
- 28.4 L (7.5 gallon) spill containment with 95% shutoff, Florida Dept. of Environmental Protection (FDEP) File No. EQ-345/ EQ-257 approved

Fuel Supply Options

- □ Fire safety valve (installed on fuel supply line)
- Ball valve (installed on fuel supply line)

• Includes all of the Standard Subbase Fuel Tank Features.

High Fuel Level Switch

- High fuel level switch
- High fuel level switch, Florida Dept. of Environmental Protection (FDEP) File No. EQ-682 approved

Normal Vent Options

- 3.7 m (12 ft.) above grade (without spill containment)
- □ 3.7 m (12 ft.) above grade (with spill containment)

Tank Marking Options

- Decal, Combustible Liquids Keep Fire Away (qty. 2)
- Decal, NFPA 704 identification (qty. 2)
- Decal, tank number and safe fuel fill height (qty. 2)
- Decal, tank number and safe fuel fill height, NFPA 704 identification

Fluid Containment Options

100% engine fluid containment

Third-Party Approvals

- IBC Seismic Certification
- California OSPHD Approval

Fuel Tank Capacity, L (gal.)	Est. Fuel Supply Hours at 60 Hz with Full Load, Nominal/ Actual		Enclosu	Fuel Tank Height (or additional	Sound Pressure Level at 60 Hz with			
		Max. Dimensions, mm (in.)				Max. Weight, kg (lb.) *		
		Length	Width	Height	With Steel Enclosure	With Aluminum Enclosure	skid height with no tank), mm (in.)	Full Load, Weather/ Sound, dB(A)‡
40REOZJC St	andard Fuel T							, ,,
No Tank	0	2320 (91.3)	1077 (42.4)	1521 (60.0)	966 (2130)	853 (1880)	100 (4)	- 78/65
424 (112)	24/32			1827 (71.9)	1223 (2697)*	1110 (2447)*	406 (16)	
621 (164)	48/48			1980 (78.0)	1274 (2809)*	1161 (2559)*	559 (22)	
946 (250)	72/73			2234 (88.0)	1555 (3429)*	1442 (3179)*	813 (32)	
· · /	ate Code Fue	l Tank ‡						
439 (116)	24/34		1077 (42.4)	1883 (74.1)	1451 (3199)*	1338 (2949)*	356 (14)	78/65
958 (253)	72/74	2896 (114)		2213 (87.1)	1575 (3472)*	1462 (3222)*	686 (27)	
· · /	andard Fuel T	Tank		2210 (07.1)	10/0 (04/2)	1402 (0222)	000 (27)	
No Tank	0		1077 (42.4)	1521 (59.9)	1027 (2265)	914 (2015)	100 (4)	- 78/66
424 (112)	24/26	-		1827 (71.9)	1285 (2832)*	1171 (2582)*	406 (16)	
621 (164)	36/38	2320 (91.3)		1980 (78.0)	1335 (2944)*	1222 (2694)*	559 (22)	
946 (250)	48/58	-		2234 (88.0)	1555 (3429)*	1442 (3179)*	813 (32)	
. ,	ate Code Fue	l Tank #		2204 (00.0)	1000 (0420)	1442 (0173)	010 (02)	
				1000 (74 1)	1500 (0071)*	1416 (0101)*	256 (14)	
439 (116)	24/26	0000 (11.4)	1077 (42.4)	1883 (74.1)	1529 (3371)*	1416 (3121)*	356 (14)	78/66
958 (253)	48/58	2896 (114)		2213 (87.1)	1653 (3644)*	1540 (3394)*	686 (27)	
1408 (372)	72/86			2441 (96.1)	1804 (3977)*	1691 (3727)*	914 (36)	
	andard Fuel T	апк		1501 (50.0)	1104 (0500)	1051 (0010)	100 (4)	1
No Tank	0	_		1521 (59.9)	1164 (2566)	1051 (2316)	100 (4)	78/68
492 (130)	24/26	2320 (91.3)	1077 (42.4)	1878 (73.9)	1438 (3170)*	1324 (2920)*	457 (18)	
783 (207)	36/41	_		2107 (83.0)	1514 (3338)*	1401 (3088)*	686 (27)	
946 (250)	48/50			2234 (88.0)	1555 (3429)*	1442 (3179)*	813 (32)	
	ate Code Fue	l Tank †						
556 (147)	24/29	2895 (114)	1077 (42.4)	1959 (77.1)	1616 (3563)*	1503 (3313)*	432 (17)	78/68
958 (253)	48/50			2213 (87.1)	1767 (3896)*	1654 (3646)*	686 (27)	
1408 (372)	72/74			2441 (96.1)	1918 (4228)*	1805 (3978)*	914 (36)	
BOREOZJF St								
No Tank	0	2821 (111.1)	1156 (45.5)	1723 (67.8)	1483 (3269)	1351 (2979)	150 (6)	83/69
791 (209)	24/30			2081 (81.9)	1766 (3894)*	1635 (3604)*	508 (20)	
1317 (348)	48/50			2386 (93.9)	1882 (4150)*	1751 (3860)*	813 (32)	
	ate Code Fuel	Tank †						1
814 (215)	24/31	3400 (133.9)	1156 (45.5)	2111 (83.1)	1996 (4400)*	1864 (4110)*	432 (17)	83/69
1571 (415)	48/60			2441 (96.1)	2236 (4929)*	2104 (4639)*	762 (30)	
100REOZJF S	tandard Tank				1	T	I	T
No Tank	0	2821 (111.1) 3400 (133.9)	1156 (45.5)	1723 (67.8)	1592 (3510)	1461 (3220)	150 (6)	82/69
791 (209)	24/25			2081 (81.9)	1875 (4134)*	1744 (3844)*	508 (20)	
1696 (448)	48/54			2386 (93.9)	2070 (4564)*	1939 (4274)*	813 (32)	
00REOZJF S	tate Code Fue	el Tank †						
814 (215)	24/26	3400 (133.9)	1156 (45.5)	2111 (83.1)	2105 (4641)*	1974 (4351)*	432 (17)	00/00
1571 (415)	48/50			2441 (96.1)	2345 (5170)*	2214 (4880)*	762 (30)	82/69

Note: Data in table is for reference only, refer to the respective ADV drawings for details.

* Max. weight includes the generator set (wet) using the largest alternator option, enclosure with acoustic insulation added, silencer, and tank (no fuel).

 $\ensuremath{^\dagger}$ State code fuel tank specifications (height and weight) include I-beam option.

Log average sound pressure level of 8 measured positions around the perimeter of the unit at a distance of 7 m (23 ft). Refer to TIB-114 for details.

Fuel Tank Capacity, L (gal.)	Ello Est. Fuel Supply Hours at 60 Hz with Full Load, Nominal/ Actual	closure an	Enclosur	Fuel Tank Height (or additional	Sound Pressure Level at 60 Hz			
		Max. Dimensions, mm (in.)				Max. Weight, kg (lb.) *		
		Length	Width	Height	With Steel Enclosure	With Aluminum Enclosure	skid height with no tank), mm (in.)	with Full Load, Weather/ Sound, dB(A)‡
125REOZJG	Standard Fuel	Tank						ľ
No Tank	0	3532 (139.0)	1153 (45.4)	1739 (68.5)	1651 (3632)	1515 (3333)	0 (0)	87/73
1128 (298)	24/30			2222 (87.5)	2400 (5280)*	2264 (4981)*	483 (19)	
2207 (583)	48/58			2653 (104.4)	2751 (6052)*	2615 (5753)*	914 (36)	
125REOZJG	State Code Fu	el Tank †		1				ľ
1196 (316)	24/31	4414 (173.8)	1153 (45.4)	2328 (91.7)	2382 (5240)*	2446 (4941)*	483 (19)	87/73
2252 (595)	48/60			2683 (105.6)	2654 (5839)*	2500 (5511)*	838 (33)	
150REOZJF S	standard Fuel	Tank						
No Tank	0		1153 (45.4)	1739 (68.5)	1860 (4101)	1724 (3800)	0 (0)	86/75
1128 (298)	24/25	3532 (139.0)		2222 (87.5)	2609 (5752)*	2473 (5452)*	483 (19)	
2207 (583)	48/49			2653 (104.4)	2960 (6526)*	2824 (6226)*	914 (36)	
150REOZJF S	tate Code Fu	el Tank †			•	-	•	
1196 (316)	24/27	4414 (170.0)	1153 (45.4)	2328 (91.7)	2591 (5712)*	2455 (5412)*	483 (19)	86/75
2252 (595)	48/50	4414 (173.8)		2683 (105.6)	2890 (6361)*	2727 (6012)*	838 (33)	
180REOZJG	Standard Fuel	Tank						
No Tank	0	4094 (161.2)	1338 (52.7)	2038 (80.2)	1928 (4250)	1780 (3925)	0 (0)	85/72
1514 (400)	24/31			2521 (99.3)	2861 (6307)*	2713 (5981)*	483 (19)	
2869 (758)	48/58			2927 (115.2)	3255 (7176)*	3107 (6850)*	889 (35)	
180REOZJG	State Code Fu	el Tank †						
1556 (416)	24/32	5008 (197.2)	1338 (52.7)	2601 (102.4)	3162 (6971)*	3014 (6646)*	457 (18)	85/72
2896 (765)	48/59			2906 (114.4)	3488 (7690)*	3340 (7363)*	762 (30)	
200REOZJF S	standard Fuel	Tank						
No Tank	0	4094 (161.2)	1338 (52.7)	2025 (79.7)	2309 (5090)	2161 (4764)	0 (0)	87/75
1514 (400)	24/26			2508 (98.7)	3242 (7147)*	3094 (6821)*	483 (19)	
2869 (758)	48/49			2914 (114.7)	3636 (8016)*	3488 (7690)*	889 (35)	
200REOZJF S	State Code Fue	el Tank †						
1575 (416)	24/27	5008 (197.2)	1338 (52.7)	2588 (101.9)	3543 (7811)*	3395 (7485)*	457 (18)	87/75
2896 (765)	48/50			2893 (113.9)	4050 (8930)*	3721 (8203)*	762 (30)	

Note: Data in table is for reference only, refer to the respective ADV drawings for details.

* Max. weight includes the generator set (wet) using the largest alternator option, enclosure with acoustic insulation added, silencer, and tank (no fuel).

 $\ensuremath{^\dagger}$ State code fuel tank specifications (height and weight) include I-beam option.

‡ Log average sound pressure level of 8 measured positions around the perimeter of the unit at a distance of 7 m (23 ft). Refer to TIB-114 for details.

	Ene	closure an	d Subbas	e Fuel Tai	nk Specific	ations (con	tinued)	
Fuel Tank Capacity, L (gal.)	Est. Fuel Supply Hours at 60 Hz with Full Load, Nominal/ Actual		Enclosur	Fuel Tank	Sound			
		Max. Dimensions, mm (in.)			Max. Weig	ıht, kg (lb.) *	Height (or additional	Pressure Level at 60 Hz
		Length	Width	Height	With Steel Enclosure	With Aluminum Enclosure	skid height with no tank), mm (in.)	with Full Load, Weather/ Sound, dB(A)‡
230REOZJE S	tandard Fuel	Tank						
No Tank	0	4121 (162.3)	1338 (52.7)	2153 (84.8)	2654 (5850)	2540 (5600)	260 (10)	87/75
1787 (472)	24/29			2655 (104.5)	3561 (7850)*	3447 (7600)*	762 (30)	
230REOZJE S	tate Code Fu	el Tank †						
2101 (555)	24/34	5009 (197.2) 5325 (209.7)	1338 (52.7)	2894 (113.9)	3895 (8587)*	3782 (8337)*	635 (25)	87/75
3573 (944)	48/58			3173 (124.9)	4504 (9930)*	4391 (9680)*	914 (36)	
250REOZJE S	tandard Fuel	Tank						
No Tank	0	4121 (162.3)	1338 (52.7)	2153 (84.8)	2699 (5950)	2585 (5700)	260 (10)	89/75
1787 (472)	24/26			2655 (104.5)	3606 (7950)*	3493 (7700)*	762 (30)	
250REOZJE S	tate Code Fu	el Tank †						
2101 (555)	24/31	5009 (197.2)	1338 (52.7)	2894 (113.9)	3940 (8687)*	3827 (8437)*	635 (25)	89/75
3573 (944)	48/53	5325 (209.7)		3173 (124.9)	4550 (10030)*	4436 (9780)*	914 (36)	
275REOZJE S	tandard Fuel	Tank					-	
No Tank	0	4121 (162.3)	1338 (52.7)	2153 (84.8)	2835 (6250)	2722 (6000)	260 (10)	89/75
1787 (472)	24/24			2655 (104.5)	3742 (8250)*	3629 (8000)*	762 (30)	
275REOZJE S	tate Code Fu	el Tank †						
2101 (555)	24/28	5009 (197.2)	1338 (52.7)	2894 (113.9)	4076 (8987)*	3963 (8737)*	635 (25)	89/75
3573 (944)	48/48	5325 (209.7)		3173 (124.9)	4686 (10330)*	4572 (10080)*	914 (36)	
300REOZJ Sta	andard Fuel T	ank						
No Tank	0	4121 (162.3)	1338 (52.7)	2153 (84.8)	2835 (6250)	2722 (6000)	260 (10)	89/75
2067 (546)	24/24			2731 (107.5)	3770 (8311)*	3656 (8061)*	838 (33)	
300REOZJ Sta	ate Code Fuel	l Tank †						
2101 (555)	24/25	5009 (197.2) 5588 (220.0)	1000 (50 7)	2894 (113.9)	4076 (8987)*	3963 (8737)*	635 (25)	89/75
4065(1074)	48/48		1338 (52.7)	3173 (124.9)	4644 (10238)*	4530 (9988)*	914 (36)	

Enclosure and Subbase Fuel Tank Specifications (continued)

Note: Data in table is for reference only, refer to the respective ADV drawings for details.

* Max. weight includes the generator set (wet) using the largest alternator option, enclosure with acoustic insulation added, silencer, and tank (no fuel).

† State code fuel tank specifications (height and weight) include I-beam option.

‡ Log average sound pressure level of 8 measured positions around the perimeter of the unit at a distance of 7 m (23 ft). Refer to TIB-114 for details.

DISTRIBUTED BY:

Availability is subject to change without notice. Kohler Co. reserves the right to change the design or specifications without notice and without any obligation or liability whatsoever. Contact your local Kohler® generator set distributor for availability.

© 2008, 2009, 2010, 2011, 2012, 2013, 2014, 2015, 2016 by Kohler Co. All rights reserved.