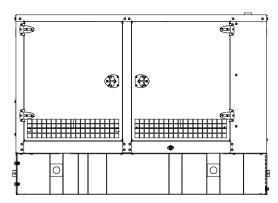
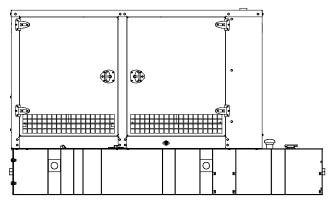


### Industrial Generator Set Accessories

Weather/Sound Enclosure and **Subbase Fuel Tank Package** 



**Enclosure with Standard Subbase Fuel Tank** 



**Enclosure with State Code Subbase Fuel Tank** 

## **Available Approvals and Listings**

- UL 2200 Listing
- CSA Certified
- ☐ IBC Seismic Certification \*

- ☐ California OSHPD Pre-Approval \*
  ☐ cUL Listing (fuel tanks only)
  ☐ Hurricane Rated Enclosure Available on sound aluminum 80-300kW models. (Impact rated for Large Missile Level E and Wind load rated per Florida Building Code tested to TAS201-94, TAS202-94 and TAS203-94 standards)

NOTE: Some models may have limited third-party approvals; see your local distributor for details.

Applicable to the following: 40REOZJC, 50/60REOZJD 80/100/150/200REOZJF. 125/180REOZJG, 230-275REOZJE and 300REOZJ

#### Weather Enclosure Standard Features

- Internal-mounted silencer and flexible exhaust connector.
- Lift base or tank-mounted, steel construction with hinged doors.
- Fade-, scratch-, and corrosion-resistant Kohler® Power Armor™ automotive-grade textured finish.
- Enclosure has four access doors which allow for easy maintenance.
- Lockable, flush-mounted door latches.
- Vertical air inlet and outlet discharge to redirect air and
- Weather enclosure is designed to 150 mph (241 kph) wind load rating.

### Sound Enclosure Standard Features

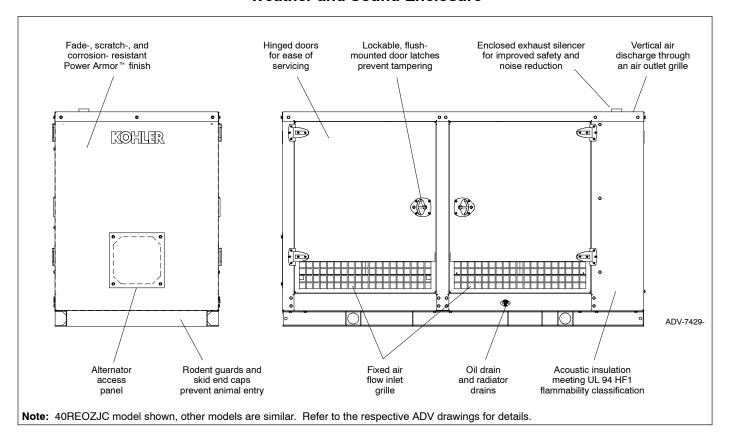
- Includes all of the weather enclosure features with the addition of acoustic insulation material.
- Lift base or tank-mounted, steel or aluminum construction with hinged doors. Aluminum enclosures are recommended for high humidity and/or high salt/ coastal regions.
- Acoustic insulation that meets UL 94 HF1 flammability classification and repels moisture absorption.
- Sound-attenuated enclosure that uses up to 51 mm (2 in.) of acoustic insulation.
- Steel sound enclosure is designed to 150 mph (241 kph) wind load rating.
- Aluminum sound enclosure is certified to 186 mph (299 kph) wind load rating for 80-150REOZJ models.
- Aluminum sound enclosure is certified to 181 mph (291 kph) wind load rating for 180-300REOZJ models.

#### Subbase Fuel Tank Features

- The fuel tank has a Power Armor Plus™ textured epoxy-based rubberized coating.
- The above-ground rectangular secondary containment tank mounts directly to the generator set, below the generator set skid (subbase).
- Both the inner and outer tanks have emergency relief vents.
- Flexible fuel lines are provided with subbase fuel tank selection.
- The secondary containment generator set base tank meets UL 142 tank requirements. The inner (primary) tank is sealed inside the outer (secondary) tank. The outer tank contains the fuel if the inner tank leaks or ruptures.
- State tanks with varying capacities are an available option. Florida Dept. of Environmental Protection (FDEP) File No. EQ-634 approved.

Requires a state code subbase fuel tank selection.

#### Weather and Sound Enclosure



### **Enclosure Features**

- Available in steel (14 gauge) formed panel, solid construction. Preassembled package offering corrosion resistant, dent resilient structure mounting directly to lift base or fuel tank.
- Power Armor<sup>™</sup> automotive-grade finish resulting in advanced corrosion and abrasion protection as well as enhanced edge coverage and color retention.
- Internal exhaust silencer offering maximum component life and operator safety.

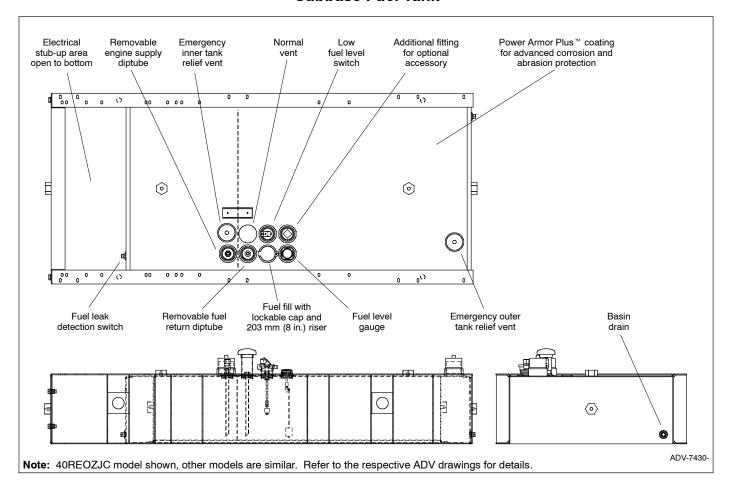
**NOTE:** Installing an additional length of exhaust tail pipe may increase backpressure levels. Please refer to the generator set spec sheet for the maximum backpressure value.

- Interchangeable modular panel construction. Allows complete serviceability or replacement without compromising enclosure design.
- Cooling/combustion air intake with a horizontal air inlet.
   Sized for maximum cooling airflow.
- Service access. Multi-personnel doors for easy access to generator set control and servicing of the fuel fill, fuel gauge, oil fill, and battery.
- Cooling air discharge. Weather protective design featuring a vertical air discharge outlet grille. Redirects cooling air up and above enclosure to reduce ambient noise.

### **Additional Sound Enclosure Features**

- Available in steel (14 gauge) or aluminum 3.2 mm (0.125 in.) formed panel, solid construction.
- Sound-attenuated design. Acoustic insulation UL 94 HF1 listed for flame resistance offering up to 51 mm (2 in.) mechanically restrained acoustic insulation.
- Cooling air discharge. The sound enclosures include acoustic insulation with urethane film.
- Snow package enclosure is designed to meet NFPA 110 requirement to - 20°C (-4°F).

### **Subbase Fuel Tank**



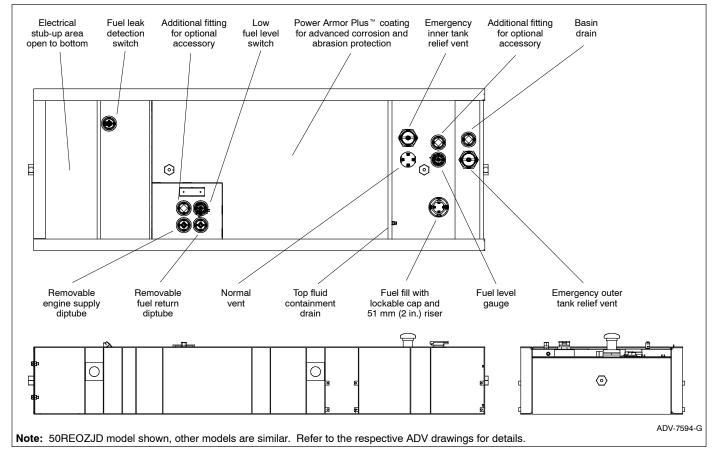
### Standard Subbase Fuel Tank Features

- Extended operation. Usable tank capacity offers full load standby operation of up to 96 hours on select models.
- Power Armor Plus<sup>™</sup> textured epoxy-based rubberized coating that creates an ultra-thick barrier between the tank and harsh environmental conditions like humidity, saltwater, and extreme temperatures, and provides advanced corrosion and abrasion protection.
- UL listed. Secondary containment generator set base tank meeting UL 142 requirements.
- NFPA compliant. Designed to comply with the installation standards of NFPA 30 and NFPA 37.
- Integral external lift lugs. Enables crane with spreader-bar lifting of the complete package (empty tank, mounted generator set, and enclosure) to ensure safety.

- Emergency pressure relief vents. Vents ensure adequate venting of the inner and outer tank under extreme pressure and/or emergency conditions.
- Normal vent with cap. Vent is raised above lockable fuel fill.
- Low fuel level switch. Annunciates a 50% low fuel level condition at generator set control.
- Leak detection switch. Annunciates a contained primary tank fuel leak condition at generator set control.
- Electrical stub-up.

**NOTE:** For IBC Seismic Certification and/or California OSHPD Pre-Approval, see State Code Subbase Fuel Tank.

### State Code Subbase Fuel Tank



### **State Code Subbase Fuel Tank Features**

- State tank designed to comply with the installation standards of the Florida Dept. of Environmental Protection (FDEP) File No. EQ-634.
- Includes all of the Standard Subbase Fuel Tank Features.

## **State Code Subbase Fuel Tank Options**

	<u>-</u>				
Bottom Clearance	High Fuel Level Switch				
☐ I-beams, provides 106 mm (4.2 in.) of ground clearance	☐ High fuel level switch				
Fuel in Basin Options	<ul> <li>High fuel level switch, Florida Dept. of Environmental Protection (FDEP) File No. EQ-682 approved</li> <li>Normal Vent Options</li> </ul>				
☐ Fuel in basin switch, Florida Dept. of Environmental Protection (FDEP) File No. EQ-682 approved					
Fuel Fill Options	☐ 3.7 m (12 ft.) above grade (without spill containment)				
Fill pipe extension to within 152 mm (6 in.) of bottom of fuel	3.7 m (12 ft.) above grade (with spill containment)				
tank.	Tank Marking Options				
☐ 18.9 L (5 gallon) spill containment with 95% shutoff	☐ Decal, Combustible Liquids - Keep Fire Away (qty. 2)				
☐ 18.9 L (5 gallon) spill containment	<ul> <li>Decal, NFPA 704 identification (qty. 2)</li> <li>Decal, tank number and safe fuel fill height (qty. 2)</li> <li>Decal, tank number and safe fuel fill height, NFPA 704 identification</li> </ul>				
☐ 18.9 L (5 gallon) spill containment fill to within 152 mm (6 in.) of bottom of fuel tank					
28.4 L (7.5 gallon) spill containment, Florida Dept. of Environmental Protection (FDEP) File No. EQ-882 approved					
☐ 28.4 L (7.5 gallon) spill containment with 95% shutoff,	Fluid Containment Options				
Florida Dept. of Environmental Protection (FDEP) File No. EQ-882/ EQ-883 approved	☐ 100% engine fluid containment				
	Third-Party Approvals				
Fuel Supply Options	☐ IBC Seismic Certification				
Fire safety valve (installed on fuel supply line)	☐ California OSPHD Pre- Approval				
☐ Ball valve (installed on fuel supply line)					

# **Enclosure and Subbase Fuel Tank Specifications**

	Est. Fuel Supply		Enclosu		Fuel Tank	Sound		
Fuel Tank Capacity, L (gal.)  Hours at 60 Hz with Full Load, Nominal/ Actual		Max. Dimensions, mm (in.)			Max. Weight, kg (lb.) *		Height (or additional	Pressure Level at 60 Hz with
	Length	Width	Height	With Steel Enclosure	With Aluminum Enclosure	skid height with no tank), mm (in.)	Full Load, Weather/ Sound, dB(A)‡	
40REOZJC Standard Fuel Tank								
No Tank	0			1521 (60.0)	966 (2130)	853 (1880)	100 (4)	78/65
424 (112)	24/32	0000 (01.0)	1077 (40.4)	1827 (71.9)	1223 (2697)*	1110 (2447)*	406 (16)	
625 (165)	48/48	2320 (91.3)	1077 (42.4)	1980 (78.0)	1274 (2809)*	1161 (2559)*	559 (22)	
958 (253)	72/73			2234 (88.0)	1555 (3429)*	1442 (3179)*	813 (32)	
50REOZJD Sta	andard Fuel T	ank						
No Tank	0			1521 (59.9)	1027 (2265)	914 (2015)	100 (4)	
424 (112)	24/26	0000 (01.0)	1077 (10.4)	1827 (71.9)	1285 (2832)*	1171 (2582)*	406 (16)	78/66
625 (165)	36/38	2320 (91.3)	1077 (42.4)	1980 (78.0)	1335 (2944)*	1222 (2694)*	559 (22)	
946 (250)	48/58			2234 (88.0)	1555 (3429)*	1442 (3179)*	813 (32)	
50REOZJD Sta	ate Code Fue	Tank †	-					
439 (116)	24/26		1077 (42.4)	1883 (74.1)	1529 (3371)*	1416 (3121)*	356 (14)	78/66
958 (253)	48/58	2896 (114)		2213 (87.1)	1653 (3644)*	1540 (3394)*	686 (27)	
1408 (372)	72/86			2441 (96.1)	1804 (3977)*	1691 (3727)*	914 (36)	
60REOZJD Sta	andard Fuel T	ank	•					•
No Tank	0			1521 (59.9)	1164 (2566)	1051 (2316)	100 (4)	78/68
492 (130)	24/26	2320 (91.3) 1077	1077 (40.4)	1878 (73.9)	1438 (3170)*	1324 (2920)*	457 (18)	
783 (207)	36/41		1077 (42.4)	2107 (83.0)	1514 (3338)*	1401 (3088)*	686 (27)	
946 (250)	48/50			2234 (88.0)	1555 (3429)*	1442 (3179)*	813 (32)	
60REOZJD Sta	ate Code Fue	l Tank †						
556 (147)	24/29			1959 (77.1)	1616 (3563)*	1503 (3313)*	432 (17)	
958 (253)	48/50	2895 (114)	1077 (42.4)	2213 (87.1)	1767 (3896)*	1654 (3646)*	686 (27)	78/68
1408 (372)	72/74			2441 (96.1)	1918 (4228)*	1805 (3978)*	914 (36)	
80REOZJF Sta	andard Tank							T
No Tank	0	2821 (111.1) 1156 (45		1723 (67.8)	1483 (3269)	1351 (2979)	150 (6)	
791 (209)	24/30		1156 (45.5)	2081 (81.9)	1766 (3894)*	1635 (3604)*	508 (20)	83/69
1317 (348)	48/50			2386 (93.9)	1882 (4150)*	1751 (3860)*	813 (32)	
80REOZJF Sta	ate Code Fuel	Tank †						
814 (215)	24/31	3400 (133.0)	1156 (45 5)	2111 (83.1)	1996 (4400)*	1864 (4110)*	432 (17)	03/60
1571 (415)	48/60	3400 (133.9)	1156 (45.5)	2441 (96.1)	2236 (4929)*	2104 (4639)*	762 (30)	83/69
3089 (816)	96/113	3607 (142.0)	1829 (72.0)	2536 (99.8)	3058 (6741)*	2933 (6466)*	813 (32.0)	

Note: Data in table is for reference only, refer to the respective ADV drawings for details.

<sup>\*</sup> Max. weight includes the generator set (wet) using the largest alternator option, enclosure with acoustic insulation added, silencer, and tank (no fuel).

 $<sup>\</sup>ensuremath{^{\dagger}}$  State code fuel tank specifications (height and weight) include I-beam option.

<sup>‡</sup> Log average sound pressure level of 8 measured positions around the perimeter of the unit at a distance of 7 m (23 ft). Refer to TIB-114 for details.

# **Enclosure and Subbase Fuel Tank Specifications (continued)**

	Est. Fuel	Enclosure and Subbase Fuel Tank					Fuel Tank	Sound Pressure	
I 6 Fuel Tank F	Supply Hours at 60 Hz with	Max. Dimensions, mm (in.)		Max. Weight, kg (lb.) *		Fuel Tank Height (or additional	Level at 60 Hz with Full Load,		
	Full Load, Nominal/ Actual	Length	Width	Height	With Steel Enclosure	With Aluminum Enclosure	skid height with no tank), mm (in.)	Weather/ Sound, dB(A)‡	
	tandard Tank				1	1	1 2		
No Tank	0	2821 (111.1)	1156 (45.5)	1723 (67.8)	1592 (3510)	1461 (3220)	150 (6)		
791 (209)	24/25			2081 (81.9)	1875 (4134)*	1744 (3844)*	508 (20)	82/69	
1696 (448)	48/54	3400 (133.9)		2386 (93.9)	2070 (4564)*	1939 (4274)*	813 (32)		
100REOZJF S	State Code Fue	el Tank †		1	ı		I	1	
814 (215)	24/26		1150 (15.5)	2111 (83.1)	2105 (4641)*	1974 (4351)*	432 (17)		
1571 (415)	48/50	3400 (133.9)	1156 (45.5)	2441 (96.1)	2345 (5170)*	2214 (4880)*	762 (30)	82/69	
3089 (816)	96/96	3607 (142.0)	1829 (72.0)	2536 (99.8)	3167 (6981)*	3042 (6706)*	813 (32.0)		
125REOZJG S	Standard Fuel	Tank		1	1	1	1	1	
No Tank	0			1739 (68.5)	1651 (3632)	1515 (3333)	0 (0)	87/73	
1128 (298)	24/30	3532 (139.0)	1153 (45.4)	2222 (87.5)	2400 (5280)*	2264 (4981)*	483 (19)		
2207 (583)	48/58			2653 (104.4)	2751 (6052)*	2615 (5753)*	914 (36)		
125REOZJG S	State Code Fu	el Tank †	II.	1	1	1	I.	1	
1196 (316)	24/31		1153 (45.4)	2328 (91.7)	2382 (5240)*	2446 (4941)*	483 (19)	87/73	
2252 (595)	48/60	4414 (173.8)		2683 (105.6)	2654 (5839)*	2500 (5511)*	838 (33)		
4403(1163)	96/113	4445 (175.0)	1829 (72.0)	2654 (104.5)	3707 (8173)*	3571 (7873)*	914 (36.0)	-	
150REOZJF S	tandard Fuel	Tank	, ,	, , ,	, , ,	, ,	, ,	I .	
No Tank	0		1153 (45.4)	1739 (68.5)	1860 (4101)	1724 (3800)	0 (0)		
1128 (298)	24/25	3532 (139.0)		2222 (87.5)	2609 (5752)*	2473 (5452)*	483 (19)	86/75	
2207 (583)	48/49	, ,		2653 (104.4)	2960 (6526)*	2824 (6226)*	914 (36)		
150REOZJF S	tate Code Fue	el Tank †			, ,	, ,	, ,	I	
1196 (316)	24/27		414 (173.8) 1153 (45.4)	2328 (91.7)	2591 (5712)*	2455 (5412)*	483 (19)	86/75	
2252 (595)	48/50	4414 (173.8)		2683 (105.6)	2890 (6361)*	2727 (6012)*	838 (33)		
4403(1163)	96/95	4445 (175.0)		2654 (104.5)	3839 (8463)*	3702 (8163)*	914 (36.0)		
180REOZJG S	Standard Fuel	Tank	, ,	, ,	, ,	,	, ,	II.	
No Tank	0			2038 (80.2)	1928 (4250)	1780 (3925)	0 (0)		
1514 (400)	24/31	4094 (161.2)	1338 (52.7)	2521 (99.3)	2861 (6307)*	2713 (5981)*	483 (19)	85/72	
2869 (758)	48/58	, ,		2927 (115.2)	3255 (7176)*	3107 (6850)*	889 (35)		
180REOZJG S	State Code Fu	el Tank †		1		, ,		II.	
1556 (416)	24/32			2601 (102.4)	3162 (6971)*	3014 (6646)*	457 (18)		
2896 (765)	48/59	5008 (197.2)	1338 (52.7)	2906 (114.4)	3488 (7690)*	3340 (7363)*	762 (30)	85/72	
5742(1517)	96/106	5436 (214.0) 18	1829 (72.0)	2935 (115.5)	3760 (8289)*	3474 (7659)*	914 (36.0)		
200REOZJF S	· '		. ,	( -/	, ,	,	·	1	
No Tank	0			2025 (79.7)	2508 (5530)	2223 (4900)	0 (0)	87/75	
1514 (400)	24/26		1338 (52.7)	2508 (98.7)	3441 (7587)*	3156 (6957)*	483 (19)		
2869 (758)	48/49	1000 (02.1)		2914 (114.7)	3836 (8456)*	3550 (7826)*	889 (35)	- 3.710	
200REOZJF S	,	el Tank †		, ,	, ,	, ,	. ,	1	
1575 (416)	24/27			2588 (101.9)	3743 (8251)*	3456 (7621)*	457 (18)		
2896 (765)	48/50	5008 (197.2)	1338 (52.7)	2893 (113.9)	4069 (8970)*	3783 (8340)*	762 (30)	87/75	
5742(1517)	96/95	5436 (214.0)	1829 (72.0)	2935 (115.5)			914 (36.0)	_	

Note: Data in table is for reference only, refer to the respective ADV drawings for details.

<sup>\*</sup> Max. weight includes the generator set (wet) using the largest alternator option, enclosure with acoustic insulation added, silencer, and tank (no fuel).

<sup>†</sup> State code fuel tank specifications (height and weight) include I-beam option.

<sup>‡</sup> Log average sound pressure level of 8 measured positions around the perimeter of the unit at a distance of 7 m (23 ft). Refer to TIB-114 for details.

# **Enclosure and Subbase Fuel Tank Specifications (continued)**

Est. Fue Supply			Enclosur	Fuel Tank	Sound			
Fuel Tank F	Hours at 60 Hz with	Max. Dimensions, mm (in.)			Max. Weight, kg (lb.) *		Height (or additional	Pressure Level at 60 Hz
	Full Load, Nominal/ Actual	Length	Width	Height	With Steel Enclosure	With Aluminum Enclosure	skid height with no tank), mm (in.)	with Full Load, Weather/ Sound, dB(A)‡
230REOZJE S	tandard Fuel	Tank						
No Tank	0	44.04 (4.00.0)	1000 (50.7)	2153 (84.8)	2654 (5850)	2540 (5600)	260 (10)	87/75
1787 (472)	24/29	4121 (162.3)	1338 (52.7)	2655 (104.5)	3561 (7850)*	3447 (7600)*	762 (30)	
230REOZJE S	tate Code Fu	el Tank †						
2101 (555)	24/34	5009 (197.2)	1000 (50.7)	2894 (113.9)	3895 (8587)*	3782 (8337)*	635 (25)	87/75
3573 (944)	48/58	5325 (209.7)	1338 (52.7)	3173 (124.9)	4504 (9930)*	4391 (9680)*	914 (36)	
250REOZJE S	tandard Fuel	Tank						
No Tank	0	1101 (100.0)	1000 (50 5)	2153 (84.8)	2699 (5950)	2585 (5700)	260 (10)	89/75
1787 (472)	24/26	4121 (162.3)	1338 (52.7)	2655 (104.5)	3606 (7950)*	3493 (7700)*	762 (30)	
250REOZJE S	tate Code Fu	el Tank †						
2101 (555)	24/31	5009 (197.2)	1000 (50.7)	2894 (113.9)	3940 (8687)*	3827 (8437)*	635 (25)	89/75
3573 (944)	48/53	5325 (209.7)	1338 (52.7)	3173 (124.9)	4550 (10030)*	4436 (9780)*	914 (36)	
275REOZJE S	tandard Fuel	Tank						
No Tank	0	44.04 (4.00.0)	1000 (50 5)	2153 (84.8)	2835 (6250)	2722 (6000)	260 (10)	89/75
1787 (472)	24/24	4121 (162.3)	1338 (52.7)	2655 (104.5)	3742 (8250)*	3629 (8000)*	762 (30)	
275REOZJE S	tate Code Fu	el Tank †						
2101 (555)	24/28	5009 (197.2)	1000 (50.7)	2894 (113.9)	4076 (8987)*	3963 (8737)*	635 (25)	89/75
3573 (944)	48/48	5325 (209.7)	1338 (52.7)	3173 (124.9)	4686 (10330)*	4572 (10080)*	914 (36)	
300REOZJ Sta	andard Fuel T	ank						
No Tank	0	4404 (400.0)	:	2153 (84.8)	2835 (6250)	2722 (6000)	260 (10)	00/75
2067 (546)	24/24	4121 (162.3)	1338 (52.7)	2731 (107.5)	3770 (8311)*	3656 (8061)*	838 (33)	89/75
300REOZJ Sta	ate Code Fuel	Tank †						
2101 (555)	24/25	5009 (197.2)	1000 (50 7)	2894 (113.9)	4076 (8987)*	3963 (8737)*	635 (25)	00/75
4065(1074)	48/48	5588 (220.0)	1338 (52.7)	3173 (124.9)	4644 (10238)*	4530 (9988)*	914 (36)	89/75

Note: Data in table is for reference only, refer to the respective ADV drawings for details.

<sup>\*</sup> Max. weight includes the generator set (wet) using the largest alternator option, enclosure with acoustic insulation added, silencer, and tank (no fuel).

 $<sup>\</sup>ensuremath{^{\dagger}}$  State code fuel tank specifications (height and weight) include I-beam option.

<sup>‡</sup> Log average sound pressure level of 8 measured positions around the perimeter of the unit at a distance of 7 m (23 ft). Refer to TIB-114 for details.



KOHLER CO., Kohler, Wisconsin 53044 USA Phone 920-457-4441, Fax 920-459-1646 For the nearest sales and service outlet in the US and Canada, phone 1-800-544-2444 KOHLERPower.com

© 2009 Kohler Co. All rights reserved.