208-600 V

Diesel

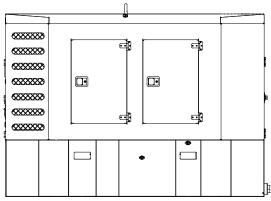


Tier 4 Final EPA-Certified for Stationary Emergency and Non-Emergency Applications

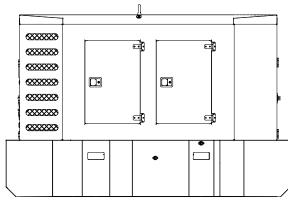
Ratings Range

		60 Hz
Standby:	kW	78-85
	kVA	78- 106
Prime:	kW	70-76
	kVA	70-95





Standard Skid Model



Field Draggaable Skid Model

Standard Features

- Kohler Co. provides one-source responsibility for the generating system and accessories.
- Approved for use with certified renewable Hydrotreated Vegetable Oil (HVO) / Renewable Diesel (RD) fuels compliant with EN15940/ ASTM D975.
- The generator set and its components are prototype-tested, factory-built, and production-tested.
- The 60 Hz generator set offers a UL 2200 listing.
- The generator set accepts rated load in one step.
- The 60 Hz generator set meets NFPA 110, Level 1, when equipped with the necessary accessories and installed per NFPA standards.
- A one-year limited warranty covers all generator set systems and components. Two- and five-year extended limited warranties are also available.
- Alternator features:
 - The unique Fast-Response® X excitation system delivers excellent voltage response and short-circuit capability using a rare-earth, permanent magnet (PM)-excited alternator.
 - The brushless, rotating-field alternator has broadrange reconnectability.
- Engine features:
 - The generator set engine is certified by the Environmental Protection Agency (EPA) to conform to Tier 4 Final nonroad emissions regulations.
 - Heavy-duty air cleaner with air restrictor indicator.
- Lockable battery disconnect switch.
- Other features:
 - Kohler designed controller for one-source system integration and remote communication. See Controller on page 3.
 - The low coolant level shutdown prevents overheating.
 - Durable steel, sound-attenuating housing with quiet operation of 69 dB(A) log average @ 7 m (23 ft.) with full load at the prime rating.
 - O Stainless steel hinges and lockable latches on doors.
 - o 125% environmental containment basin for oil and coolant.
 - o 110% secondary containment tank for fuel.
 - UL 142 listed subbase fuel tank for 24-hour run time with full load at the prime rating (minimum).
 - Fuel fill and Diesel Exhaust Fluid (DEF) fill with lockable caps.
 - Customer connection panel with main circuit breaker, remote start connection, and emergency stop switch.

Generator Set Ratings

				130°C Standby		105°C Prime R	
Alternator	Voltage	Ph	Hz	kW/kVA	Amps	kW/kVA	Amps
	120/208	3	60	85/106	294	76/95	263
	120/240	3	60	85/106	255	76/95	229
4R9X	120/240	1	60	78/78	325	70/70	291
	277/480	3	60	85/106	127	76/95	114
	347/600	3	60	85/106	102	76/95	91

RATINGS: All three-phase units are rated at 0.8 power factor. All single-phase units are rated at 1.0 power factor. Standby Ratings: The standby rating is applicable to varying loads for the duration of a power outage. There is no overload capability for this rating. Prime Power Ratings: At varying load, the number of generator set operating hours is unlimited. A 10% overload capacity is available for one hour in twelve. Ratings are in accordance with ISO-8528-1 and ISO-3046-1. For limited running time ratings, consult the factory. Obtain technical information bulletin (TIB-101) for ratings guidelines, complete ratings definitions, and site condition derates. The generator set manufacturer reserves the right to change the design or specifications without notice and without any obligation or liability whatsoever.

Alternator Specifications

Specifications		Alternator		
Manufacturer		Kohler		
Туре		4-Pole, Rotating-Field		
Exciter type		Brushless, Rare-Earth Permanent-Magnet		
Leads: quantity, t	уре	12, Reconnectable		
		6, 600 Volt		
Voltage regulator		Solid State, Volts/Hz		
Insulation:		NEMA MG1		
Material		Class H		
Temperature rise		150°C, Standby		
Bearing: quantity, type		1, Sealed		
Coupling		Flexible Disc		
Amortisseur windings		Full		
Voltage regulation, no-load to full-load		±0.5%		
One-step load acceptance		100% of Rating		
Unbalanced load capability		100% of Rated Standby Current		
Peak motor starting kVA: 480 V 4R9X (12 lead)		(35% dip for voltages below) 385		

- NEMA MG1, IEEE, and ANSI standards compliance for temperature rise and motor starting.
- Sustained short-circuit current of up to 300% of the rated current for up to 10 seconds.
- Sustained short-circuit current enabling downstream circuit breakers to trip without collapsing the alternator field.
- Self-ventilated and dripproof construction.
- Windings are vacuum-impregnated with epoxy varnish for dependability and long life.
- Superior voltage waveform from a two-thirds pitch stator and skewed rotor.
- The unique Fast-Response® X excitation system delivers excellent voltage response and short-circuit capability using a rare-earth, permanent magnet (PM)-excited alternator.

Application Data

Engine

John Deere
4045HFG04
4-Cycle, Turbocharged
Charge Air Cooled
4 Inline
4.5 (275)
106 x 127 (4.19 x 5.0)
17.0:1
457.2 (1500)
5, Replaceable Insert
1800
99 (133)
Cast Iron
Forged Steel
Silicon-Chrome stem with Inconel head (NiCr)
CrMo Alloy
Electronic
Isochronous
±0.5%
Fixed
Dry

Exhaust

Exhaust System	
Exhaust manifold type	Dry
Exhaust flow at rated kW, m ³ /min. (cfm)	15.1 (533)
Exhaust temperature at rated kW, dry exhaust, °C (°F)	488 (910)
Allowable back pressure, kPa (in. Hg)	14.2 (4.2)
Back pressure available after losses due to exhaust aftertreatment system, kPa	0.0 (4.0)
(in.Hg)	3.2 (1.0)
Exhaust outlet size at user connection point, mm (in.)	76 (3)

Engine Electrical

Engine Electrical System	
Battery charging alternator:	
Ground (negative/positive)	Negative
Volts (DC)	14
Ampere rating	90
Starter motor rated voltage (DC)	12
Battery, recommended cold cranking amps (CCA):	
Quantity, CCA rating each	One, 450
Battery voltage (DC)	12

Fuel

<u> </u>	
Fuel System	
Fuel supply line, min. ID, mm (in.)	8 (0.31)
Fuel return line, min. ID, mm (in.)	4.8 (0.19)
Max. lift, fuel pump: type, m (ft.)	Electronic, 1.8 (6.0)
Max. fuel flow, Lph (gph)	53.3 (14.1)
Max. return line restriction, kPa (in. Hg)	20 (5.9)
Fuel prime pump	Automatic
Fuel filter	
Primary	2 Microns
Recommended fuel	ASTM D975 or EN 590 Ultra Low Sulfur Diesel (ULSD) with sulfur content <15 mg/kg (15 ppm) / RD / HVO

Lubrication

Full Pressure		
20.5 (21.7)		
21.0 (22.2)		
One, Cartridge		
Water-Cooled		
API CJ-4 or ACEA E6- E9		
§ Kohler recommends the use of Kohler Genuine oil and filters.		

Application Data

Cooling

45 (113)
50 (122)
8.5 (2.25)
26.1 (6.9)
218 (58)
62 (3529)
13 (740)
Centrifugal
681 (26.8)
1.1 (1.5)
0.125 (0.5)

Operation Requirements

Air Requirements	
Radiator-cooled cooling air, m³/min. (scfm) *	170 (6000)
Combustion air, m ³ /min. (cfm)	6.4 (226)
Heat rejected to ambient air:	
Engine, kW (Btu/min.)	11 (626)
Alternator, kW (Btu/min.)	11.6 (660)
* Air density = 1.20 kg/m ³ (0.075 lbm/ft ³)	

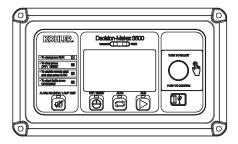
Fuel Consumption**			
Diesel, Lph (gph) at % load	Standby Rating		
100%	24.4 (6.4)		
75%	18.2 (4.8)		
50%	12.7 (3.4)		
25%	7.4 (1.9)		
Diesel, Lph (gph) at % load	Prime Rating		
100%	22.1 (5.8)		
75%	16.6 (4.4)		
50%	11.7 (3.1)		
25%	7.0 (1.0)		

^{**} Volumetric Fuel consumption is up to 4% higher when using HVO/RD than #2 ULSD.

Sound Enclosure

- Durable steel, sound-attenuating housing with quiet operation of 69 dB(A) log average @ 7 m (23 ft.) with full load at the prime rating.
- Internal-mounted silencer and flexible exhaust connector.
- Fade-, scratch, and corrosion-resistant Kohler[®] Power Armor[™] automotive-grade textured finish.
- Stainless steel hinges and lockable latches on doors.
- Acoustic insulation that meets UL 94 HF1 flammability classification and repels moisture absorption.
- 110% environmental containment basin for fuel, oil, and coolant.

Controller



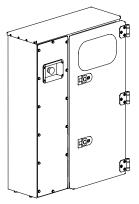
Decision-Maker® 3500 Paralleling Controller

Provides advanced control, system monitoring, and system diagnostics for optimum performance and compatibility.

- Paralleling capability with bus sensing, first-on logic, synchronizer, and (isochronous, droop, and external controlled) load sharing
- Digital display with adjustable contrast and menu control provide easy local data access
- Measurements are selectable in metric or English units
- Remote communication thru a PC via network or serial configuration
- Controller supports Modbus® protocol
- Integrated hybrid voltage regulator with ±0.5% regulation
- Potted circuitry for protection from vibration and debris
- Built-in alternator thermal overload protection
- NFPA 110 Level 1 capability

Modbus® is a registered trademark of Schneider Electric.

Customer Connection Panel



- Viewable generator set controller with security cover
- Emergency stop switch
- Main line circuit breaker
 - Reconnectable models: Rating 400 amps, field adjustable based on voltage selected
 - o 600 Volt models: Rating 150 amps, field adjustable
- Power connections for Available Options (battery charger and battery heater)
- Remote start connection

Fuel and DEF Tanks

- Subbase fuel tank for 24-hour run time with full load at prime rating (minimum).
- Fuel tank includes the fuel level gauge, fuel fill with lockable cap, and normal/emergency vents.
- The secondary containment tank's construction protects against fuel leaks or ruptures. The inner (primary) tank is sealed inside the outer (secondary) tank. The outer tank contains the fuel if the inner tank leaks or ruptures.
- DEF tank with DEF quality sensor.

Tank Specifications	
Diesel tank. capacity	727 L (192 gal.)
DEF tank. capacity	30.1 L (8.0 gal.)
Recommended DEF	AUS 32 according to ISO 22241-1



KOHLER CO., Kohler, Wisconsin 53044 USA Phone 920-457-4441, Fax 920-459-1646 For the nearest sales and service outlet in the US and Canada, phone 1-800-544-2444 KOHLERPower.com

Standard Features

- Alternator Protection
- Batteries, Battery Rack, and Cables
- Integral Vibration Isolation
- Local Emergency Stop Switch
- Oil Drain Extension
- Operation and Installation Literature

Tier 4 Final Technologies Applied

- Diesel Oxidation Catalyst (DOC)
- High Pressure Common Rail (HPCR)
- Selective Catalytic Reduction (SCR)

Available Options

Approvals and Listings
CSA Certified
UL 2200 Listing (requires standard skid)

☐ 15-Relay Dry Contact

Controller

Electrical System

☐ Battery Chargers (qty. 2)

□ Block Heater; 1500 W, 120 V, 1 ph. Required for ambient temperature below 0°C (32°F).

Fuel System

Two-Way Fuel Valve (for connection of a user-supplied external fuel tank)

Skid

☐ Fuel Tank

 Draggable Fuel Tank (heavy gauge steel skid with integrated drains and pull bars)

Miscellaneous

Engine Fluids Added

LI	tei	rat	ur	e

\Box (General	١N	lain	tena	nce
----------	---------	----	------	------	-----

■ NFPA 110

Overhaul

. ..

Production

Warranty

2-Year Basic Limited Warranty

2-Year Prime Limited Warranty

☐ 5-Year Basic Limited Warranty

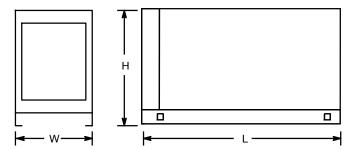
☐ 5-Year Comprehensive Limited Warranty

Other Options

Dimensions and Weights

Overall Size, L x W x H, mm (in.): 2951 x 1119 x 2156 Fuel Tank (116.1 x 44.1 x 84.9) Weight, with engine fluids (no fuel), kg (lb.): 2542 (5605)

Overall Size, L x W x H, mm (in.): 3191 x 1119 x 2156 Draggable Fuel Tank (125.7 x 44.1 x 84.9) Weight, with engine fluids (no fuel), kg (lb.): 2621 (5780)



NOTE: This drawing is provided for reference only and should not be used for planning. Contact your local distributor for more detailed information.

DISTRIBUTED BY: