KOHLER.

Model: 30CCL

208-600 V

Gas



EPA-Certified for Stationary Emergency Applications

Ratings Range

Standby: kW kVA **60 Hz** 30 30-38



The Kohler® Advantage

High Quality Power

Kohler generators provide advanced voltage and frequency regulation along with ultra-low levels of harmonic distortion for excellent generator power quality to protect your valuable electronics.

- Extraordinary Reliability
 Kohler is known for extraordinary reliability and performance and
 backs that up with a premium five-year or 2000 hour limited
- All-Aluminum Sound Enclosure Durable aluminum sound-attenuating enclosure.

Generator Set Ratings

				Natura 130°C Standby	Rise	LP (130°C Standby	Rise
Alternator	Voltage	Ph	Hz	kW/kVA	Amps	kW/kVA	Amps
	120/208	3	60	30/38	106	30/38	106
	127/220	З	60	30/38	100	30/38	100
	120/240	3	60	30/38	92	30/38	92
	120/240	1	60	30/30	125	30/30	125
4D8.3	139/240	3	60	30/38	92	30/38	92
	220/380	3	60	30/38	58	30/38	58
	277/480	3	60	30/38	46	30/38	46
	347/600	3	60	30/38	37	30/38	37
	120/208	3	60	30/38	106	30/38	106
4P7BX	127/220	3	60	30/38	100	30/38	100
	120/240	3	60	30/38	92	30/38	92
	120/240	1	60	30/30	125	30/30	125
	139/240	3	60	30/38	92	30/38	92
	220/380	3	60	30/38	58	30/38	58
	277/480	3	60	30/38	46	30/38	46
4E8.3	120/240	1	60	30/30	125	30/30	125
4Q7BX	120/240	1	60	30/30	125	30/30	125

Standard Features

- Kohler Co. provides one-source responsibility for the generating system and accessories.
- The generator set and its components are prototype-tested, factory-built, and production-tested.
- The generator set accepts rated load in one step.
- A five-year/2000 hour limited warranty covers all generator set systems and components. A five-year extended comprehensive limited warranty is also available.
- Engine Features
 - Powerful and reliable 2.2 L turbocharged liquidcooled engine
 - Electronic engine management system.
 - Simple field conversion between natural gas and LPG fuels while maintaining emission certification.
- Innovative Cooling System
 - Electronically controlled fan speeds minimize generator set sound signature.
- Alternator features:
 - Kohler's wound field excitation system with its unique PowerBoost [™] design delivers great voltage response and short-circuit capability.
 - The unique Fast-Response[®] X excitation system delivers excellent voltage response and short-circuit capability using a rare-earth, permanent magnet (PM)-excited alternator.
 - The brushless, rotating-field alternator has broadrange reconnectability.
- Kohler designed controller for one-source system integration and remote communication. See Controller on page 3.
- Certifications
 - The generator set engine is certified by the Environmental Protection Agency (EPA) to conform to the New Source Performance Standard (NSPS) for stationary spark-ignited emissions.
 - UL 2200/cUL listing is available.
 - The generator set meets NFPA 110, Level 1, when equipped with the necessary accessories and installed per NFPA standards.
 - CSA certification is available.
 - Accepted by the Massachusetts Board of Registration of Plumbers and Gas Fitters.
- Approved for stationary standby applications in locations served by a reliable utility source.

RATINGS: All three-phase units are rated at 0.8 power factor. All single-phase units are rated at 1.0 power factor. Standby Ratings: The standby rating is applicable to varying loads for the duration of a power outage. There is no overload capability for this rating. Ratings are in accordance with ISO-8528-1 and ISO-3046-1. Obtain technical information bulletin (TIB-101) for ratings guidelines, complete ratings definitions, and site condition derates. The generator set manufacturer reserves the right to change the design or specifications without notice and without any obligation or liability whatsoever.

Alternator Specifications

Specificatio	ns	Alternator
Manufacture	r	Kohler
Exciter type		Brushless, Wound-Field
Leads: quant	tity, type	
4D		12, Reconnectable
4E		4, 110- 120/220- 240 V
4PX		12, Reconnectable
4QX		4, 110- 120/220- 240 V
Voltage regu	lator	Solid State, Volts/Hz
Insulation:		NEMA MG1
Material		Class H
Temperature rise		130°C, Standby
Bearing: quantity, type		1, Sealed
Coupling		Flexible Disc
Amortisseur	windings	Full
Voltage regu	lation, no-load to full-load	Controller Dependent
One-step load acceptance		100% of Rating
Unbalanced load capability		100% of Rated Standby
		Current
Peak motor s	starting kVA:	(35% dip for voltages below)
480 V	4D8.3 (12 lead)	120
240 V	4E8.3 (4 lead)	74
480 V	4P7BX (12 lead)	180
	· /	

113

Kohler

- NEMA MG1, IEEE, and ANSI standards compliance for temperature rise and motor starting.
- Sustained short-circuit current enabling downstream circuit breakers to trip without collapsing the alternator field.
- Self-ventilated and dripproof construction.
- Windings are vacuum-impregnated with epoxy varnish for dependability and long life.
- Superior voltage waveform from a two-thirds pitch stator and skewed rotor.

Application Data

Engine

240 V

Engine Specifications Manufacturer

Engine: model, type	KG2204T, 2.2 L, 4-Cycle Turbocharged
Cylinder arrangement	In-line 4
Displacement, L (cu. in.)	2.2 (134.25)
Bore and stroke, mm (in.)	91 x 86 (3.5 x 3.4)
Compression ratio	10.5:1
Piston speed, m/min. (ft./min.)	340 (1016)
Main bearings: quantity, type	5, plain alloy steel
Rated rpm	1800
Max power at rated RPM, kW (HP)	
LPG	47.8 (64.1)
Natural Gas	47.6 (63.9)
Cylinder head material	Cast Iron
Piston type and material	High Silicon Aluminum
Crankshaft material	Nodular Iron
Valve (exhaust) material	Forged Steel
Governor type	Electronic
Frequency regulation, no-load to full-load	Isochronous
Frequency regulation, steady state	±1.0%
Frequency	Fixed
Air cleaner type, all models	Dry

4Q7BX (4 lead)

Engine Electrical

Engine Electrical System	
Ignition system	Electronic
Battery charging alternator: Ground (negative/positive) Volts (DC) Ampere rating	Negative 14 90
Starter motor rated voltage (DC) Battery, recommended cold cranking amps (CCA):	12
Qty., rating for - 18°C (0°F) Battery voltage (DC) Battery group size	One, 630 12 24

Exhaust

Exhaust System	
Exhaust manifold type	Dry
Exhaust temperature at rated kW, dry exhaust, °C (°F) Maximum allowable back pressure,	610 (1130)
kPa (in. Hg)	7.5 (2.2)

Fuel

Fuel System		
Fuel type	Natural G	ias or LPG
Fuel supply line inlet	1 N	PTF
Natural gas fuel supply pressure, kPa		
(in. H ₂ O)	1.2-2.7 (5-11)	
LPG vapor withdrawal fuel supply		
pressure, kPa (in. H ₂ O)	1.2-2.	7 (5-11)
Fuel Composition Limits *	Nat. Gas	LP Gas
Methane, % by volume	90 min.	_
Ethane, % by volume	4.0 max.	
Propane, % by volume	1.0 max.	85 min.
Propene, % by volume	0.1 max.	5.0 max.
C ₄ and higher, % by volume	0.3 max.	2.5 max.
Sulfur, ppm mass	25 ו	max.
Lower heating value,		
MJ/m ³ (Btu/ft ³), min.	33.2 (890)	84.2 (2260)

* Fuels with other compositions may be acceptable. If your fuel is outside the listed specifications, contact your local distributor for further analysis and advice.

Application Data

Lubrication

Lubricating System	
Туре	Full Pressure
Oil pan capacity, L (qt.) §	4.2 (4.4)
Oil added during oil change (on	
average), L (qt.) §	3.3 (3.5)
Oil pan capacity with filter, L (qt.) \S	8.5 (9.0)
Oil filter: quantity, type §	1, Cartridge
§ Kohler recommends the use of Kohler Ge	enuine oil and filters.

Cooling

Radiator System	
Ambient temperature, °C (°F)	50 (122)
Engine jacket water capacity, L (gal.)	2.65 (0.7)
Radiator system capacity, including	
engine, L (gal.)	13.2 (3.5)
Engine jacket water flow, Lpm (gpm)	62 (16.4)
Heat rejected to cooling water at rated	
kW, dry exhaust, kW (Btu/min.)	22.5 (1280)
Water pump type	Centrifugal
Fan diameter, including blades, mm (in.)	qty. 3 @ 406 (16)
Fan power requirements (powered by engine battery charging alternator)	12 VDC, 18 amps each

Operation Requirements

Air Requirements	
Radiator-cooled cooling air,	
m ³ /min. (scfm)‡	51 (1800)
Combustion air, m ³ /min. (cfm)	1.6 (57)
Air over engine m ³ /min. (cfm)	25 (883)
† Air density = 1.20 kg/m ³ (0.075 lbm/ft ³)	

Fuel Consumption ‡

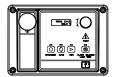
Natural Gas, m ³ /hr. (cf	h) at % load	Standby Ratings	
100%		11.9 (421)	
75%		10.0 (355)	
50%		8.2 (289)	
25%		6.3 (223)	
0%		4.5 (158)	
LP Gas, m ³ /hr. (cfh) at	% load	Standby Ratings	
100%		4.6 (164)	
75%		3.7 (131)	
50%		2.8 (99)	
25%		1.9 (66)	
0%		1.0 (34)	
the second seco	Natural das. 37	7 MJ/m ³ (1000 Btu/ft. ³)	

In Nominal fuel rating: Natural gas, 37 MJ/m^o (1000 Btu/ft.^o) LP vapor, 93 MJ/m³ (2500 Btu/ft.³)

LP vapor conversion factors:

8.58 ft. ³ = 1 lb.
0.535 m ³ = 1 kg.
$36.39 \text{ ft.}^3 = 1 \text{ gal.}$

Controller



APM402 Controller

Provides advanced control, system monitoring, and system diagnostics for optimum performance and compatibility.

- Digital display and menu control provide easy local data access
- Measurements are selectable in metric or English units
- Remote communication thru a PC via network or
- serial configurationController supports Modbus[®] protocol
- Controller supports Modbus® protocol
 Integrated hybrid voltage regulator with ±0.5% regulation
- Built-in alternator thermal overload protection
- NFPA 110 Level 1 capability

Refer to G6-161 for additional controller features and accessories.

Modbus® is a registered trademark of Schneider Electric.

Sound Enclosure

- Durable aluminum, sound-attenuating enclosure with quiet operation of 57 dB(A) log average @ 7 m (23 ft.) at no load.
- Internally mounted silencer.
- Fade-, scratch, and corrosion-resistant Kohler[®] Power Armor[™] automotive-grade textured finish.
- Acoustic insulation that meets UL 94 HF1 flammability classification and repels moisture absorption.

KOHLER_®

KOHLER CO., Kohler, Wisconsin 53044 USA Phone 920-457-4441, Fax 920-459-1646 For the nearest sales and service outlet in the US and Canada, phone 1-800-544-2444 KOHLERPower.com

Standard Features

- Alternator Protection
- Aluminum Sound Enclosure with Enclosed Silencer
- Battery Rack and Cables
- Flexible Fuel Line
- Gas Fuel System (includes fuel mixer, electronic secondary gas regulator, gas solenoid valve, and flexible fuel line between the engine and the skid-mounted fuel system components)
- Integral Vibration Isolation
- Local Emergency Stop Switch
- Low Fuel Pressure Switch (with NFPA fuel module)
- Oil Drain Extension
- Operation and Installation Literature
- Standard 5-Year Limited Warranty

Available Options

Approvals and Listings

- CSA Certified
- UL 2200 Listing

Controller

- 15-Relay Dry Contact Board
- Communication Products
- Input/Output Module (2 inputs, 5 outputs)
- Lockable Emergency Stop (lockout/tagout)
- Manual Key Switch
- Manual Speed Adjust
- Remote Annunciator Panel
- Remote Emergency Stop
- Run Relay

Enclosure Accessories

Enclosure Doors for 291 kph (181 mph) Wind Load

Starting Aids*

- Block Heater, 110-120 V
- Block Heater, 220-240 V

Oil Pan Heater*

- Oil Pan Heater, 110- 120 V
- Oil Pan Heater, 190-240 V
- ² One block heater or oil pan heater is required for ambient temperatures below 0°C (32°F). At temperatures below 18°C (0°F) installation of both heaters is required.

Electrical System

- Alternator Strip Heater
- Battery
- Battery Charger, 6 Amp
- Battery Charger, 10 Amp w/Alarms
- Battery Heater
- Temperature Compensation for 10 Amp Battery Charger

Miscellaneous

- Air Cleaner Restriction Indicator
- Certified Test Report
- Engine Fluids Added
- ☐ Maintenance Kit (filters, spark plugs, oil)
- Rated Power Factor Testing


Literature

- General Maintenance
- NFPA 110
- Overhaul
- Production

Warranty

Extended 5-Year/2000 Hour Comprehensive Limited Warranty

Other Options

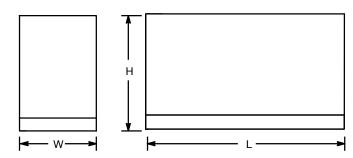


Dimensions and Weights

Overall Size, L x W x H, mm (in.):

Weight, with engine fluids, kg (lb.):

2280 x 830 x 1182 (89.8 x 32.7 x 46.5) 635 (1432)



NOTE: This drawing is provided for reference only and should not be used for planning. Contact your local distributor for more detailed information.

DISTRIBUTED BY: