Model: KG125

190-600 V Gas



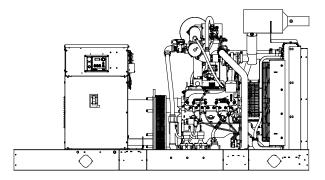
EPA-Certified for 60 Hz Stationary Emergency Applications

50 H-

EPA certification not applicable at 50 Hz

Ratings Range

		00 HZ	30 HZ
Standby:	kW	91 - 125	78- 100
•	kVΔ	91-156	78-125



60 H-

Standard Features

- Kohler Co. provides one-source responsibility for the generating system and accessories.
- The generator set and its components are prototype-tested, factory-built, and production-tested.
- The 60 Hz generator set offers a UL 2200 listing.
- CSA approval is available.
- The 60 Hz generator set meets NFPA 110, Level 1, when equipped with the necessary accessories and installed per NFPA standards.
- The generator set accepts rated load in one step.
- A one-year limited warranty covers all generator set systems and components. Two- and five-year extended limited warranties are also available.
- Alternator features:
 - The unique Fast-Response® X excitation system delivers excellent voltage response and short-circuit capability using a rare-earth, permanent magnet (PM)-excited alternator.
 - The brushless, rotating-field alternator has broadrange reconnectability.
- Natural gas, LP gas, and dual fuel models are available.
- Dual fuel model features:

LP Gas

- Natural gas is the primary fuel. Automatically transfers back to primary fuel when LPG fuel becomes low or generator stops and restarts.
- The patent pending reset box on the generator provides the ability to manually transfer back to natural gas.
- The natural gas rating is available when running on natural gas.
- APM603 controller provides load shed for automatic derate to LPG ratings to prevent an overload condition.

Generator Set Ratings

				130°C Rise Standby Rating		130°C Rise Standby Rating	
Alternator	Voltage	Ph	Hz	kW/kVA	Amps	kW/kVA	Amps
	120/208	3	60	120/150	417	105/131	364
	127/220	3	60	125/156	410	105/131	344
	120/240	3	60	120/150	361	105/131	316
	120/240	1	60	91/91	380	91/91	380
	139/240	3	60	125/156	376	105/131	316
	220/380	3	60	110/138	210	105/131	200
	277/480	3	60	125/156	188	105/131	158
4D40V	347/600	3	60	125/156	151	105/131	127
4R12X	110/190	3	50	100/125	380	86/108	329
	115/200	3	50	100/125	361	86/108	312
	120/208	3	50	100/125	347	86/108	300
	110/220	3	50	100/125	329	86/108	284
	110/220	1	50	84/84	382	84/84	382
	220/380	3	50	100/125	190	86/108	165
	230/400	3	50	100/125	181	86/108	156
	240/415	3	50	100/125	174	86/108	151

Natural Gas

RATINGS: All three-phase units are rated at 0.8 power factor. All single-phase units are rated at 1.0 power factor. Standby Ratings: The standby rating is applicable to varying loads for the duration of a power outage. There is no overload capability for this rating. Ratings are in accordance with ISO-8528-1 and ISO-3046-1. Obtain technical information bulletin (TIB-101) for ratings guidelines, complete ratings definitions, and site condition derates. The generator set manufacturer reserves the right to change the design or specifications without notice and without any obligation or liability whatsoever.



Generator Set Ratings, continued

				Natura 130°C	Rise	LP (130°C	Rise
				Standby	Rating	Standby	Rating
Alternator	Voltage	Ph	Hz	kW/kVA	Amps	kW/kVA	Amps
	120/208	3	60	125/156	434	105/131	364
	127/220	3	60	125/156	410	105/131	344
	120/240	3	60	125/156	376	105/131	316
	120/240	1	60	105/105	438	100/100	417
	139/240	3	60	125/156	376	105/131	316
	220/380	3	60	120/150	228	105/131	200
	277/480	3	60	125/156	188	105/131	158
4R13X	347/600	3	60	125/156	151	105/131	127
40137	110/190	3	50	100/125	380	86/108	329
	115/200	3	50	100/125	361	86/108	312
	120/208	3	50	100/125	347	86/108	300
	115/230	3	50	100/125	314	86/108	272
	115/230	1	50	78/78	340	78/78	340
	220/380	3	50	100/125	190	86/108	165
	230/400	3	50	100/125	181	86/108	156
	240/415	3	50	100/125	174	86/108	151
4T13X	120/240	1	60	125/125	521	105/105	438
41137	110/220	1	50	91/91	414	86/86	391

Alternator Specifications

<u> </u>	
Specifications	Alternator
Manufacturer	Kohler
Type	4-Pole, Rotating-Field
Exciter type	Brushless, Rare-Earth
	Permanent Magnet
Leads: quantity, type	
4RX	12, Reconnectable
4TX	4, 110- 120/220- 240
Voltage regulator	Solid State, Volts/Hz
Insulation:	NEMA MG1
Material	Class H
Temperature rise	130°C, Standby
Bearing: quantity, type	1, Sealed
Coupling	Flexible Disc
Amortisseur windings	Full
Voltage regulation, no-load to full-load	Controller Dependent
One-step load acceptance	100% of Rating
Unbalanced load capability	100% of Rated Standby Current
Peak motor starting kVA:	(35% dip for voltages below)
480 V, 380 V 4R12X (12 lead)	448 (60 Hz), 355 (50 Hz)
480 V, 380 V 4R13X (12 lead)	540 (60 Hz), 425 (50 Hz)
240 V, 220 V 4T13X (4 lead)	440 (60 Hz), 396 (50 Hz)

- NEMA MG1, IEEE, and ANSI standards compliance for temperature rise and motor starting.
- Sustained short-circuit current of up to 300% of the rated current for up to 10 seconds.
- Sustained short-circuit current enabling downstream circuit breakers to trip without collapsing the alternator field.
- Self-ventilated and dripproof construction.
- Superior voltage waveform from a two-thirds pitch stator and skewed rotor.
- Windings are vacuum-impregnated with epoxy varnish for dependability and long life.

Application Data

Engine

Engine Specifications	60 Hz	50 Hz	
Manufacturer	Kohler		
Engine: model, type	KG6208THD 6.2 L		
	Turbocharge	d, Aftercooled	
Cylinder arrangement	V	-8	
Displacement, L (cu. in.)	6.2 (378)	
Bore and stroke, mm (in.)	101.6 x 95.25	(4.00 x 3.75)	
Compression ratio	9.8:1		
Rated rpm	1800	1500	
Max. power at rated rpm, kW (HP)			
NG		125 (168)	
LP	131 (175)	109 (146)	
Cylinder head material	Cast Al	uminum	
Piston type and material	Cast Al	uminum	
Crankshaft material	Forge	d steel	
Valve (exhaust) material	Forged Steel		
Governor type	Electronic		
Frequency regulation, no-load to full-load	Isochronous		
Frequency regulation, steady state	±1.0%		
Frequency	Fixed		
Air cleaner type, all models	D	ry	

Exhaust

Exhaust System	60 Hz	50 Hz
Exhaust manifold type	Dry	
Exhaust flow at rated kW, m ³ /min. (cfm)	29 (1024)	24 (848)
Exhaust temperature at rated kW, dry		
exhaust, °C (°F)	700 (1292)	650 (1202)
Maximum allowable back pressure,		
kPa (in. Hg)	15 (4.43)	12 (3.54)
Exhaust outlet size at engine hookup,	99 A	(3.5)
mm (in.)	00.9	(3.3)

Engine Electrical

Linginic Licotifical		
Engine Electrical System	60 Hz	50 Hz
Ignition system	Coil	Pack
Battery charging alternator: Ground (negative/positive) Volts (DC) Ampere rating	1	ative 2 30
Starter motor rated voltage (DC)	1	2
Battery, recommended cold cranking amps (CCA):		
Qty., rating for - 18°C (0°F)	One,	, 650
Battery voltage (DC)	1	2

G4-289 (KG125) 12/21f

Fuel

Fuel System	60 Hz	50 Hz
Fuel type	Natural Gas, LP Gas, Dual Fuel	
Fuel supply line inlet	1.5 1	NPT
Natural gas and LPG vapor fuel supply pressure, kPa (in. H ₂ O)	1.74-2.74 (7-11)	

pressure, kPa (in. H ₂ O)		` '
Fuel Composition Limits *	Nat. Gas	LP Gas
Methane, % by volume	90 min.	_
Ethane, % by volume	4.0 max.	_
Propane, % by volume	1.0 max.	85 min.
Propene, % by volume	0.1 max.	5.0 max.
C ₄ and higher, % by volume	0.3 max.	2.5 max.
Sulfur, ppm mass	25 ı	max.
Lower heating value,		
MJ/m ³ (Btu/ft ³), min.	33.2 (890)	84.2 (2260)

* Fuels with other compositions may be acceptable. If your fuel is outside the listed specifications, contact your local distributor for further analysis and advice.

Lubrication

Lubricating System	60 Hz	50 Hz
Туре	Full Pr	essure
Oil pan capacity, L (qt.) §	5.7 ((6.0)
Oil pan capacity with filter and oil cooler, L (qt.) §	9.0 ((9.5)
Oil filter: quantity, type §	1, Car	tridge
§ Kohler recommends the use of Kohler Genuine oil and filters.		

Cooling

Radiator System	60 Hz	50 Hz
Ambient temperature, °C (°F) *	50 (122)	
Engine jacket water capacity, L (gal.)	7.3 (1.93)
Radiator system capacity, including		
engine, L (gal.)	28.4	(7.5)
Engine jacket water flow, Lpm (gpm)	126 (33.3)	105 (27.7)
Heat rejected to cooling water at rated kW, dry exhaust, kW (Btu/min.)	81.4 (4633)	68.9 (3922)
Heat rejected to charge air cooler at rated kW, dry exhaust, kW (Btu/min.)	18 (1025)	15 (854)
Water pump type	Centi	rifugal
Fan diameter, including blades, mm (in.)	711	(28)
Fan, kWm (HP)	12 (16.1)	7.0 (9.4)
Max. restriction of cooling air, intake and discharge side of radiator, kPa (in. H ₂ O)	0.12	(0.5)

* Enclosure with enclosed silencer reduces ambient temperature capability by 5°C (9°F).

Operation Requirements

Air Requirements	60 Hz	50 Hz
Radiator-cooled cooling air,	290	242
m ³ /min. (scfm) †	(10,241)	(8,546)
Combustion air, m ³ /min. (cfm)	6.9 (244)	5.8 (205)
Heat rejected to ambient air:		
Engine, kW (Btu/min.)	37 (2106)	30 (1708)
Alternator, kW (Btu/min.)	10 (569)	9 (512)
† Air density = 1.20 kg/m 3 (0.075 lbm/ft 3)		

Fuel Consumption ‡	60 Hz	50 Hz
Natural Gas, m ³ /hr. (cfh) at % load	Standby Ratings	
100%	47.5 (1678)	38.1 (1345)
75%	39.5 (1396)	31.9 (1126)
50%	30.7 (1084)	23.7 (836)
25%	20.4 (720)	14.9 (526)
0%	8.3 (292)	7.1 (252)
LP Gas, m ³ /hr. (cfh) at % load	Standby Ratings	

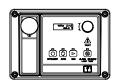
LP Gas, m ³ /hr. (cfh) at % load	Standby Ratings	
100%	18.8 (664)	14.0 (496)
75%	15.1 (532)	10.6 (373)
50%	11 (388)	6.9 (242)
25%	6.1 (216)	4.5 (158)
0%	3.4 (121)	2.5 (88)

* Nominal fuel rating: Natural gas, 37 MJ/m³ (1000 Btu/ft.³) LP vapor, 93 MJ/m³ (2500 Btu/ft.³)

LP vapor conversion factors:

8.58 ft.³ = 1 lb. 0.535 m³ = 1 kg. 36.39 ft.³ = 1 gal.

Controllers



APM402 Controller

Provides advanced control, system monitoring, and system diagnostics for optimum performance and compatibility.

- Digital display and menu control provide easy local data access
- Measurements are selectable in metric or English units
- Remote communication thru a PC via network or serial configuration
- Controller supports Modbus® protocol
- Integrated hybrid voltage regulator with ±0.5% regulation
- Built-in alternator thermal overload protection
- NFPA 110 Level 1 capability

Refer to G6-161 for additional controller features and accessories.

Modbus® is a registered trademark of Schneider Electric.



APM603 Controller

Provides advanced control, system monitoring, and system diagnostics for optimum performance and compatibility.

- 7-inch graphic display with touch screen and menu control provides easy local data access
- Measurements are selectable in metric or English units
- Paralleling capability to control up to 8 generators on an isolated bus with first-on logic, synchronizer, kW and kVAR load sharing, and protective relays

Note: Parallel with other APM603 controllers only

- Generator management to turn paralleled generators off and on as required by load demand
- Load management to connect and disconnect loads as required
- Controller supports Modbus® RTU, Modbus® TCP, SNMP and BACnet®
- Integrated voltage regulator with ±0.25% regulation
- Built-in alternator thermal overload protection
- UL-listed overcurrent protective device
- NFPA 110 Level 1 capability

Refer to G6-162 for additional controller features and accessories.

BACnet® is a registered trademark of ASHRAE.



KOHLER CO., Kohler, Wisconsin 53044 USA Phone 920-457-4441, Fax 920-459-1646 For the nearest sales and service outlet in the US and Canada, phone 1-800-544-2444 KOHLERPower.com

Standard Features

- Air Cleaner Restrictor Indicator
- Alternator Protection
- Battery Rack and Cables
- Dual Fuel Reset Box (standard on dual fuel models)
- Electronic, Isochronous Governor
- Gas Fuel System (includes fuel mixer, electronic secondary gas regulator, gas solenoid valve, and flexible fuel line between the engine and the skid-mounted fuel system components)
- Integral Vibration Isolation
- Local Emergency Stop Switch
- Oil Drain Extension
- · Operation and Installation Literature
- Open Unit Accessory Kit (radiator duct flange, stone guard, flexible exhaust, and three-way catalyst)
- Three-Way Exhaust Catalyst

☐ Remote Annunciator panel

☐ Two Input/Five Output Module (APM402 only)

Available Options

$\bar{\Box}$	Circuit Breakers Type Magnetic Trip Thermal Magnetic Trip Electronic Trip (LI) Electronic Trip with Short Time (LSI) Electronic Trip with Ground Fault (LSIG)	00 00	Operation Manual
	Circuit Breaker Mounting Generator Mounted Remote Mounted Bus Bar (for remote mounted being being being) Enclosures for Remote Mounted NEMA 1 NEMA 3R		•
_	Approvals and Listings CSA Approval IBC Seismic Certification UL 2200 Listing Hurricane Rated Enclosure		
0	Enclosure Sound Enclosure (with enclose Weather Enclosure (with enclose		•
0	Open Unit Exhaust Silencer, Critical Flexible Exhaust Connector, Sta	ainle	ess Steel
	Fuel System Dual Fuel NG/LPG (automatic changeover) Flexible Fuel Line Fuel Filter Kit Secondary Gas Solenoid Valve (NFPA Fuel System)		
000000	Controller Common Failure Relay (APM60 Four Input/Fifteen Output Modu Lockable Emergency Stop Manual Key Switch (APM603 o Manual Speed Adjust (APM402 Remote Emergency Stop Run Relay (Standard with APM	nly) 2 onl	у)

_	Recommended for ambient temperatures below 10°C (50°F)
0000	Electrical System Battery Battery Charger Battery Charger Temperature Compensation Battery Heater Generator Heater
	Miscellaneous Certified Test Report

☐ Rodent Guards

Literature
☐ General Maintenance
☐ NFPA 110
☐ Overhaul

Engine Fluids Added

Rated Power Factor Testing

Cooling System

Block Heater, 1500 W, 110-120 V

☐ Production

Warranty

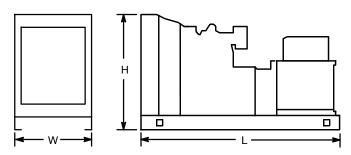
☐ 2-Year Basic Lim

2-Year Basic Limited Warranty5-Year Basic Limited Warranty

5-Year Comprehensive Limited Warranty

Dimensions and Weights

Overall Size, L x W x H, mm (in.) : 2800 x 1120 x 1528 (110.2 x 44.1 x 60.2) Weight, wet, kg (lb.): 1207 (2660)



NOTE: This drawing is provided for reference only and should not be used for planning installation. Contact your local distributor for more detailed information.

DISTRIBUTED BY:		

© 2019 Kohler Co. All rights reserved.