

Model: KG80

190-600 V Gas

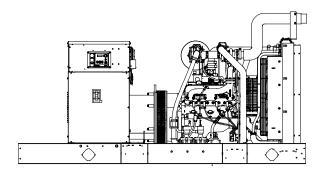


## EPA-Certified for Stationary Emergency Applications

EPA certification not applicable at 50 Hz

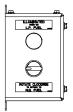
## **Ratings Range**

		60 HZ	OU ITZ
Standby:	kW	63-80	56-66
•	kVΛ	63-100	56-83



## **Standard Features**

- Kohler Co. provides one-source responsibility for the generating system and accessories.
- The generator set and its components are prototype-tested, factory-built, and production-tested.
- The 60 Hz generator set offers a UL 2200 listing.
- CSA approval is available.
- The 60 Hz generator set meets NFPA 110, Level 1, when equipped with the necessary accessories and installed per NFPA standards.
- The generator set accepts rated load in one step.
- A one-year limited warranty covers all generator set systems and components. Two- and five-year extended limited warranties are also available.
- Alternator features:
  - The unique Fast-Response® X excitation system delivers excellent voltage response and short-circuit capability using a rare-earth, permanent magnet (PM)-excited alternator.
  - The brushless, rotating-field alternator has broadrange reconnectability.
- Natural gas, LP gas, and dual fuel models are available.
- Dual fuel model features:
  - Natural gas is the primary fuel. Automatically transfers back to primary fuel when LPG fuel becomes low or generator stops and restarts.
  - The patent pending reset box on the generator provides the ability to manually transfer back to natural gas.



# **Generator Set Ratings**

			J				
				Natura	l Gas	LP (	Gas
				130°C	Rise	130°C	Rise
				Standby	Rating	Standby	Rating
Alternator	Voltage	Ph	Hz	kW/kVA	Amps	kW/kVA	Amps
	120/208	3	60	77/96	267	77/96	267
	127/220	3	60	80/100	263	80/100	263
	120/240	3	60	77/96	231	77/96	231
	120/240	1	60	63/63	263	63/63	263
	139/240	3	60	80/100	241	80/100	241
	220/380	3	60	70/88	134	70/88	134
	277/480	3	60	80/100	121	80/100	121
4D40V	347/600	3	60	80/100	97	80/100	97
4P10X	110/190	3	50	65/81	247	65/81	247
	115/200	3	50	65/81	234	65/81	234
	120/208	3	50	63/79	220	63/79	220
	110/220	3	50	65/81	213	65/81	213
	110/220	1	50	56/56	255	56/56	255
	220/380	3	50	65/81	124	65/81	124
	230/400	3	50	65/81	117	65/81	117
	240/415	3	50	63/79	110	63/79	110

RATINGS: All three-phase units are rated at 0.8 power factor. All single-phase units are rated at 1.0 power factor. Standby Ratings: The standby rating is applicable to varying loads for the duration of a power outage. There is no overload capability for this rating. Ratings are in accordance with ISO-8528-1 and ISO-3046-1. Obtain technical information bulletin (TIB-101) for ratings guidelines, complete ratings definitions, and site condition derates. The generator set manufacturer reserves the right to change the design or specifications without notice and without any obligation or liability whatsoever.

# **Generator Set Ratings, continued**

	Natural Gas 130°C Rise		Rise	LP ( 130°C	Rise		
A 14 a a 4 a	Valtana	Dh		Standby		Standby	•
Alternator	Voltage	<u>Ph</u> 3	<b>Hz</b> 60	kW/kVA	<u>Amps</u> 278	kW/kVA	<u>Amps</u> 278
	120/208 127/220	3	60	80/100 80/100	263	80/100 80/100	263
		3		,		•	
	120/240		60	80/100	241	80/100	241
	120/240	1	60	77/77	321	77/77	321
	139/240	3	60	80/100	241	80/100	241
	220/380	3	60	80/100	152	80/100	152
	277/480	3	60	80/100	121	80/100	121
	347/600	3	60	80/100	97	80/100	97
4R9X	110/190	3	50	66/83	253	66/83	253
	115/200	3	50	66/83	240	66/83	240
	120/208	3	50	66/83	231	66/83	231
	110/220	3	50	66/83	218	66/83	218
	110/220	1	50	66/66	300	66/66	300
	220/380	3	50	66/83	127	66/83	127
	230/400	3	50	66/83	120	66/83	120
	240/415	3	50	66/83	116	66/83	116
4TOV	120/240	1	60	80/80	334	80/80	334
4T9X	110/220	1	50	66/66	300	66/66	300

# **Alternator Specifications**

Specifications		Alternator	
Manufacturer		Kohler	
Type		4-Pole, Rotating-Field	
Exciter type		Brushless, Rare-Earth	
		Permanent Magnet	
Leads: quantity, ty	/pe		
4P10X, 4R9X	•	12, Reconnectable	
4T9X		4, 110-120/220-240 V	
Voltage regulator		Solid State, Volts/Hz	
Insulation:		NEMA MG1	
Material		Class H	
Temperature rise		130°C, Standby	
Bearing: quantity, type		1, Sealed	
Coupling		Flexible Disc	
Amortisseur windi	ings	Full	
Voltage regulation	n, no-load to full-load	Controller Dependent	
One-step load acc	ceptance	100% of Rating	
Unbalanced load	capability	100% of Rated Standby	
		Current	
Peak motor starting kVA:		(35% dip for voltages below)	
480 V	4P10X (12 lead)	275 (60 Hz)	
480 V	4R9X (12 lead)	385 (60 Hz)	
240 V	4T9X (4 lead)	237 (60 Hz)	

- NEMA MG1, IEEE, and ANSI standards compliance for temperature rise and motor starting.
- Sustained short-circuit current of up to 300% of the rated current for up to 10 seconds.
- Sustained short-circuit current enabling downstream circuit breakers to trip without collapsing the alternator field.
- Self-ventilated and dripproof construction.
- Superior voltage waveform from a two-thirds pitch stator and skewed rotor.
- Windings are vacuum-impregnated with epoxy varnish for dependability and long life.

# **Application Data**

## **Engine**

Liigiiic			
Engine Specifications	60 Hz	50 Hz	
Manufacturer	Kohler		
Engine: model, type	KG6208TSD 6.2 L Turbocharged, Aftercooled		
	KG62087	TSC 6.2 L	
	Turbocharged	d, Aftercooled,	
	with catalyst	(60 Hz only)	
Cylinder arrangement	V	-8	
Displacement, L (cu. in.)	6.2 (378)		
Bore and stroke, mm (in.)	101.6 x 95.25 (4.00 x 3.75		
Compression ratio	9.8	B:1	
Rated rpm	1800	1500	
Max. power at rated rpm, kW (HP)			
Natural Gas	93.6 (126)	78 (105)	
LPG	94.6 (127)	78.8 (106)	
Cylinder head material	Cast Al	uminum	
Piston type and material	Cast Al	uminum	
Crankshaft material	Cast	t Iron	
Valve (exhaust) material	Forged Steel		
Governor type	Electronic		
Frequency regulation, no-load to full-load	Isochronous		
Frequency regulation, steady state	±1.0%		
Frequency		red	
Air cleaner type, all models	D	ry	

## **Exhaust**

Exhaust System	60 Hz	50 Hz
Exhaust manifold type	Dry	
Exhaust flow at rated kW, m <sup>3</sup> /min. (cfm)	18 (636)	15 (530)
Exhaust temperature at rated kW, dry		
exhaust, °C (°F)	715 (1319)	680 (1256)
Maximum allowable back pressure,		
kPa (in. Hg)	12 (3.54)	10 (2.95)
Exhaust outlet size at engine hookup,	99 A	(3.5)
mm (in.)	00.9	(3.3)

## **Engine Electrical**

Engine Electrical System	60 Hz	50 Hz	
Ignition system	Coil Pack		
Battery charging alternator:			
Ground (negative/positive)	Neg	ative	
Volts (DC)	12		
Ampere rating	13	30	
Starter motor rated voltage (DC)	12		
Battery, recommended cold cranking amps (CCA):			
Qty., rating for - 18°C (0°F)	One	650	
Battery voltage (DC)	1	2	

#### Fuel

Fuel System	60 Hz	50 Hz	
Fuel type	Natural Gas, LP Gas, or Dual Fuel		
Fuel supply line inlet	1.25 NPT		
Natural gas and LPG vapor fuel supply pressure, kPa (in. $H_2O$ )	1.74-2.74 (7-11)		
Fuel Composition Limits *	Nat. Gas	LP Gas	
Methane, % by volume	90 min.	_	
Ethane, % by volume	4.0 max.	_	
Propane, % by volume	1.0 max.	85 min.	
Propene, % by volume	0.1 max.	5.0 max.	
C <sub>4</sub> and higher, % by volume	0.3 max.	2.5 max.	
Sulfur, ppm mass	25 max.		

\* Fuels with other compositions may be acceptable. If your fuel is outside the listed specifications, contact your local distributor for further analysis and advice.

33.2 (890)

84.2 (2260)

### Lubrication

Lower heating value,

MJ/m<sup>3</sup> (Btu/ft<sup>3</sup>), min.

Lubricating System	60 Hz	50 Hz		
Туре	Full Pr	essure		
Oil pan capacity, L (qt.)	5.7 (6.0)			
I pan capacity with filter and oil cooler, (qt.) 8.0 (8.		(8.5)		
Oil filter: quantity, type § 1, Cartridge		tridge		
§ Kohler recommends the use of Kohler Genuine oil and filters.				

### Cooling

Radiator System	60 Hz	50 Hz
Ambient temperature, °C (°F) *	50 (	122)
Engine jacket water capacity, L (gal.)	7.3 (	1.93)
Radiator system capacity, including		
engine, L (gal.)	22.7	(6.0)
Engine jacket water flow, Lpm (gpm)	112.5 (29.7)	90 (23.8)
Heat rejected to cooling water at rated kW, dry exhaust, kW (Btu/min.)	66.5 (3785)	55.4 (3153)
Heat rejected to charge air cooler at rated kW, dry exhaust, kW (Btu/min.)	9 (512)	7.5 (427)
Water pump type	Centrifugal	
Fan diameter, including blades, mm (in.)	711	(28)
Fan, kWm (HP)	7.0 (9.4)	3.0 (4.0)
Max. restriction of cooling air, intake and discharge side of radiator, kPa (in. H <sub>2</sub> O)	0.12 (0.5)	

 Enclosure with enclosed silencer reduces ambient temperature capability by 5°C (9°F).

### **Operation Requirements**

Air Requirements	60 Hz	50 Hz
Radiator-cooled cooling air,		
m <sup>3</sup> /min. (scfm) †	230 (8122)	192 (6780)
Combustion air, m <sup>3</sup> /min. (cfm)	5.3 (187)	4.4 (155)
Heat rejected to ambient air:		
Engine, kW (Btu/min.)	24 (1366)	20 (1138)
Alternator, kW (Btu/min.)	8.8 (500)	7.9 (450)
† Air density = 1.20 kg/m <sup>3</sup> (0.075 lbm/ft <sup>3</sup> )		

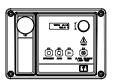
Fuel Consumption ‡	60 Hz	50 Hz	
Natural Gas, m <sup>3</sup> /hr. (cfh) at % load	Standby Ratings		
100%	34.0 (1202)	28.1 (993)	
75%	29.2 (1032)	23.2 (821)	
50%	22.7 (803)	16.5 (584)	
25%	14.9 (527)	9.8 (347)	
LP Gas, m <sup>3</sup> /hr. (cfh) at % load	Standby Ratings		
100%	14.7 (521)	11.4 (403)	
75%	11.7 (413)	8.5 (300)	
50%	7.7 (272)	6.0 (215)	
25%	5.2 (183)	4.2 (149)	

‡ Nominal fuel rating: Natural gas, 37 MJ/m³ (1000 Btu/ft.³) LP vapor, 93 MJ/m³ (2500 Btu/ft.³)

LP vapor conversion factors:

8.58 ft.<sup>3</sup> = 1 lb. 0.535 m<sup>3</sup> = 1 kg. 36.39 ft.<sup>3</sup> = 1 gal.

## **Controllers**



#### **APM402 Controller**

Provides advanced control, system monitoring, and system diagnostics for optimum performance and compatibility.

- Digital display and menu control provide easy local data access
- Measurements are selectable in metric or English units
- Remote communication thru a PC via network or serial configuration
- Controller supports Modbus® protocol
- Integrated hybrid voltage regulator with ±0.5% regulation
- Built-in alternator thermal overload protection
- NFPA 110 Level 1 capability

Refer to G6-161 for additional controller features and accessories.

Modbus® is a registered trademark of Schneider Electric.



### **APM603 Controller**

Provides advanced control, system monitoring, and system diagnostics for optimum performance and compatibility.

- 7-inch graphic display with touch screen and menu control provides easy local data access
- Measurements are selectable in metric or English units
- Load management to connect and disconnect loads as required
- Controller supports Modbus® RTU, Modbus® TCP, SNMP and BACnet®
- Integrated voltage regulator with ±0.25% regulation
- Built-in alternator thermal overload protection
- UL-listed overcurrent protective device
- NFPA 110 Level 1 capability

Refer to G6-162 for additional controller features and accessories.

BACnet® is a registered trademark of ASHRAE.



KOHLER CO., Kohler, Wisconsin 53044 USA Phone 920-457-4441, Fax 920-459-1646 For the nearest sales and service outlet in the US and Canada, phone 1-800-544-2444 KOHLERPower.com

### Standard Features

- Air Cleaner Restrictor Indicator
- Alternator Protection
- Battery Rack and Cables
- Dual Fuel Reset Box (standard on dual fuel models)
- Electronic, Isochronous Governor
- Gas Fuel System (includes fuel mixer, electronic secondary gas regulator, gas solenoid valve, and flexible fuel line between the engine and the skid-mounted fuel system components)
- Integral Vibration Isolation
- Local Emergency Stop Switch
- Oil Drain Extension
- Operation and Installation Literature
- Open Unit Accessory Kit (radiator duct flange, stone guard, and flexible exhaust)

## **Available Options**

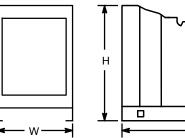
	Circuit Breakers		
	Type Magnetic Trip Thermal Magnetic Trip Electronic Trip (LI) Electronic Trip with Short Time ( Electronic Trip with Ground Faul Circuit Breaker Mounting Generator Mounted Remote Mounted Bus Bar (for remote mounted br Enclosures for Remote Mount NEMA 1 NEMA 3R	lt (L	SIG)
000	Approvals and Listings CSA Approval IBC Seismic Certification UL 2200 Listing Hurricane Rated Enclosure		
ā	Enclosure Sound Enclosure (with enclosed Weather Enclosure (with enclosed Sound Enclosure (with enclosed catalyst) Weather Enclosure (with enclosed catalyst)	ed o	critical silencer) tical silencer and three-way
╗	Open Unit Exhaust Silencer, Critical Flexible Exhaust Connector, Sta Open Unit Accessory Kit (radiate flexible exhaust, and three-way	or d	uct flange, stone guard,
	Fuel System Dual Fuel NG/LPG (automatic c Flexible Fuel Line Fuel Filter Kit Secondary Gas Solenoid Valve		-
0	Cooling System Block Heater, 1500 W, 110-120 Block Heater, 1500 W, 190-240 Recommended for ambient temp	٧	atures below 10°C (50°F)

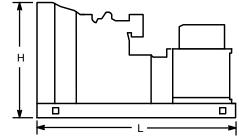
Common Failure Helay (APM603 Controller only) Four Input/Fifteen Output Module Lockable Emergency Stop Manual Key Switch (APM603 only) Manual Speed Adjust (APM402 only) Remote Emergency Stop Run Relay (Standard with APM603) Remote Annunciator panel Two Input/Five Output Module (APM402 only)
Electrical System Battery Battery Charger Battery Charger Temperature Compensation Battery Heater Generator Heater
Miscellaneous Certified Test Report Engine Fluids Added Rated Power Factor Testing Rodent Guards
Literature General Maintenance NFPA 110 Overhaul Production
Warranty 2-Year Basic Limited Warranty 5-Year Basic Limited Warranty 5-Year Comprehensive Limited Warranty

Controller

### **Dimensions and Weights**

Overall Size, L x W x H, mm (in.) : 2800 x 1120 x 1469 (110.2 x 44.1 x 57.8) 1025 (2260) Weight, wet, kg (lb.):





NOTE: This drawing is provided for reference only and should not be used for planning installation. Contact your local distributor for more detailed information.