KOHLER.

Model: 400REOZJC

208-600 V

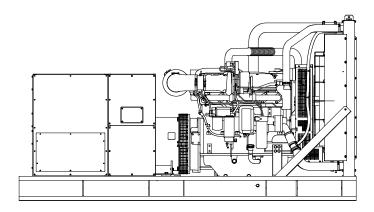
Diesel

Tier 3 EPA-Certified for Stationary Emergency Applications

Ratings Range

kW kVA
kW kVA

60 Hz 315-400 394-500 285-365 356-456



Standard Features

- Kohler Co. provides one-source responsibility for the generating system and accessories.
- The generator set and its components are prototype-tested, factory-built, and production-tested.
- The 60 Hz generator set offers a UL 2200 listing.
- The generator set accepts rated load in one step.
- The 60 Hz emergency generator set meets NFPA 110, Level 1, when equipped with the necessary accessories and installed per NFPA standards.
- A one-year limited warranty covers all generator set systems and components. Two- and five-year extended limited warranties are also available.
- Alternator features:
 - The pilot-excited, permanent magnet (PM) alternator provides superior short-circuit capability.
 - The brushless, rotating-field alternator has broadrange reconnectability.
- Other features:
 - Kohler designed controllers for one-source system integration and remote communication. See Controllers on page 3.
 - The low coolant level shutdown prevents overheating (standard on radiator models only).
 - Integral vibration isolation eliminates the need for under-unit vibration spring isolators.
 - An electronic, isochronous governor delivers precise frequency regulation.
- Mount up to four circuit breakers to allow circuit protection of selected priority loads.

				150°C Standby	Rise Rating	130°C Standby		125°C Prime∣		105°C Prime	
Alternator	Voltage	Ph	Hz	kW/kVA	Amps	kW/kVA	Amps	kW/kVA	Amps	kW/kVA	Amps
4M4021	120/208	3	60	400/500	1388	380/475	1318	365/456	1266	345/432	1197
	127/220	3	60	400/500	1312	390/488	1279	365/456	1197	355/444	1165
	139/240	3	60	400/500	1203	400/500	1203	365/456	1098	365/456	1098
41014021	220/380	3	60	315/394	598	315/394	598	285/356	541	285/356	541
	240/416	3	60	400/500	694	380/475	659	365/456	633	345/431	599
	277/480	3	60	400/500	601	400/500	601	365/456	549	365/456	549
5144007	120/208	3	60	400/500	1388	400/500	1388	365/456	1266	365/456	1266
	127/220	3	60	400/500	1312	400/500	1312	365/456	1197	365/456	1197
	139/240	3	60	400/500	1203	400/500	1203	365/456	1098	365/456	1098
5M4027	220/380	3	60	400/500	760	400/500	760	365/456	693	365/456	693
	240/416	з	60	400/500	00 1312 390/488 00 1203 400/500 94 598 315/394 00 694 380/475 00 601 400/500 00 1388 400/500 00 1312 400/500 00 1312 400/500 00 1203 400/500 00 694 400/500 00 694 400/500 00 601 400/500 00 601 400/500 00 1312 400/500 00 1312 400/500 00 1203 400/500 00 1312 400/500 00 1203 400/500 00 760 400/500 00 694 400/500 00 694 400/500 00 601 400/500 00 601 400/500	694	365/456	633	365/456	633	
	277/480	з	60	400/500	601	400/500	$\begin{array}{c ccccccccccccccccccccccccccccccccccc$	365/456	549	365/456	549
	120/208	3	60	400/500	1388	400/500	1388	365/456	1266	365/456	1266
	127/220	з	60	400/500	1312	400/500	1312	365/456	1197	365/456	1197
	139/240	3	60	400/500	1203	400/500	1203	365/456	1098	365/456	1089
5M4028	220/380	з	60	400/500	760	400/500	760	365/456	693	365/456	693
	240/416	3	60	400/500	694	400/500	694	365/456	633	365/456	633
	277/480	3	60	400/500	601	400/500	601	365/456	549	365/456	549
4M4266	347/600	3	60	400/500	481	400/500	481	365/456	439	365/456	439
5M4272	347/600	3	60	400/500	481	400/500	481	365/456	439	365/456	439

RATINGS: All three-phase units are rated at 0.8 power factor. Standby Ratings: The standby rating is applicable to varying loads for the duration of a power outage. There is no overload capability for this rating. *Prime Power Ratings:* At varying load, the number of generator set operating hours is unlimited. A 10% overload capacity is available for one hour in twelve. Ratings are in accordance with ISO-8528-1 and ISO-3046-1. For limited running time and continuous ratings, consult the factory. Obtain technical information bulletin (TIB-101) for ratings guidelines, complete ratings definitions, and site condition derates. The generator set manufacturer reserves the right to change the design or specifications without note and without any obligation or liability whatsoever.

Generator Set Ratings

Alternator Specifications

Specifications		Alternator		
Туре		4-Pole, Rotating-Field		
Exciter type		Brushless, Permanent- Magnet, Pilot Exciter		
Leads: quantity,	type	10/12, Reconnectable 4, 600 V		
Voltage regulator	r	Solid State, Volts/Hz		
Insulation:		NEMA MG1		
Material		Class H, Synthetic, Nonhygroscopic		
Temperatur	e rise	130°C, 150°C Standby		
Bearing: quantity	v, type	1, Sealed		
Coupling		Flexible Disc		
Amortisseur wind	dings	Full		
Rotor balancing		125%		
Voltage regulatio	n, no-load to full-load	Controller Dependent		
One-step load ad	cceptance	100% of Rating		
Unbalanced load	l capability	100% of Rated Standby Current		
Peak motor start	ing kVA:	(35% dip for voltages below)		
480 V	4M4021 (12 lead)	1725		
480 V	5M4027 (12 lead)	2200		
480 V 600 V	5M4028 (10 lead)	2550		
000 V	4M4266 (4 lead)	1300		

5M4272 (4 lead)

1750

John Deere

6135HF485S

Charge Air-Cooled

6, Inline

13.5 (824)

132 x 165 (5.2 x 6.5) 16.0:1

594 (1950)

1800

460 (617)

Forged Steel

JDEC Electronic L15

Isochronous

±0.25%

Fixed

Dry

- NEMA MG1, IEEE, and ANSI standards compliance for temperature rise and motor starting.
- Sustained short-circuit current of up to 300% of the rated current for up to 10 seconds.
- Sustained short-circuit current enabling downstream circuit breakers to trip without collapsing the alternator field.
- Self-ventilated and dripproof construction.
- Superior voltage waveform from a two-thirds pitch stator and skewed rotor.
- Brushless alternator with brushless pilot exciter for excellent • load response.

Engine

600 V

Engine Specifications Engine manufacturer Engine model Engine type 4-Cycle, Turbocharged, Cylinder arrangement Displacement, L (cu. in.) Bore and stroke, mm (in.) Compression ratio Piston speed, m/min. (ft./min.) Main bearings: quantity, type 7, Replaceable Insert Rated rpm Max. power at rated rpm, kWm (BHP) Crankshaft material Valve material Intake/Exhaust Nickel-Chromium Head Chromium-Silicone Stem Governor: type, make/model

Frequency regulation, no-load to full-load Frequency regulation, steady state Frequency Air cleaner type, all models

Exhaust

Exhaust System	
Exhaust manifold type	Dry
Exhaust flow at rated kW, m ³ /min. (cfm)	81 (2860)
Exhaust temperature at rated kW, dry exhaust, °C (°F)	471 (880)
Maximum allowable back pressure, kPa (in. Hg)	Min. 4 (1.2) Max. 10 (3.0)
Engine exhaust outlet size, mm (in.)	See ADV drawing

Application Data

Engine Electrical

Engine Electrical System	
Battery charging alternator:	
Ground (negative/positive)	Negative
Volts (DC)	24
Ampere rating	60
Starter motor rated voltage (DC)	24
Battery, recommended cold cranking amps (CCA):	
Qty., CCA rating each	Two, 925
Battery voltage (DC)	12

Fuel

Fuel System Fuel supply line, min. ID, mm (in.) 13 (0.50) Fuel return line, min. ID, mm (in.) 10 (0.38) Max. lift, fuel pump: type, m (ft.) Electronic 2.1 (6.8) Max. fuel flow, Lph (gph) 196.5 (51.9) Max. return line restriction, kPa (in. Hg) 35 (10.3) Fuel prime pump Electronic Fuel filter 2 Microns @ 98% Efficiency Secondary Primary 10 Microns Water Separator Yes Recommended fuel #2 Diesel

Lubrication

Lubricating System		
Туре	Full Pressure	
Oil pan capacity, L (qt.) §	40.0 (42.3)	
Oil pan capacity with filter, L (qt.) \S	42.0 (44.4)	
Oil filter: quantity, type §	1, Cartridge	
Oil cooler	Water-Cooled	
§ Kohler recommends the use of Kohler Genuine oil and filters.		

G5-620 (400REOZJC) 2/21b

Application Data

Cooling

Radiator System	
Ambient temperature, °C (°F)*	50 (122)
Engine jacket water capacity, L (gal.)	18 (4.8)
Radiator system capacity, including engine, L (gal.)	67.2 (17.8)
Engine jacket water flow, Lpm (gpm)	469 (124)
Heat rejected to cooling water at rated kW, dry exhaust, kW (Btu/min.)	231 (13148)
Heat rejected to air charge cooler at rated kW, dry exhaust, kW (Btu/min.)	122 (6944)
Water pump type	Centrifugal
Fan diameter, including blades, mm (in.)	965 (38)
Fan, kWm (HP)	18 (24)
Max. restriction of cooling air, intake and discharge side of radiator, kPa (in. H_2O)	0.125 (0.5)

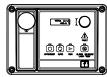
* Enclosure with internal silencer reduces ambient temperature capability by $5^{\circ}C$ ($9^{\circ}F$).

Operation Requirements

435 (15400)
312 (11004)
34 (1201)
47 (2675)
40 (2277)

Fuel Consumption			
Diesel, Lph (gph) at % load	Standby Rating		
100%	115.7 (30.6)		
75%	83.8 (22.1)		
50%	57.9 (15.3)		
25%	31.9 (8.4)		
Diesel, Lph (gph) at % load	Prime Rating		
100%	101.3 (26.8)		
75%	75.1 (19.8)		
50%	52.1 (13.8)		
25%	29.6 (7.8)		

Controllers



APM402 Controller

Provides advanced control, system monitoring, and system diagnostics for optimum performance and compatibility.

- Digital display and menu control provide easy local data access
- Measurements are selectable in metric or English units
- Remote communication thru a PC via network or serial configuration
- Controller supports Modbus® protocol
- Integrated hybrid voltage regulator with ±0.5% regulation
- Built-in alternator thermal overload protection
- NFPA 110 Level 1 capability

Refer to G6-161 for additional controller features and accessories.



APM603 Controller

Provides advanced control, system monitoring, and system diagnostics for optimum performance and compatibility.

- 7-inch graphic display with touch screen and menu control provides easy local data access
- Measurements are selectable in metric or English units
- Paralleling capability to control up to 8 generators on an isolated bus with first-on logic, synchronizer, kW and kVAR load sharing, and protective relays
- Note: Parallel with other APM603 controllers only Generator management to turn paralleled generators off and on
- as required by load demand
- Load management to connect and disconnect loads as required
- Controller supports Modbus[®] RTU, Modbus[®] TCP, SNMP
- and BACnet[®]
 Integrated voltage regulator with ±0.25% regulation
- Built-in alternator thermal overload protection
- UL-listed overcurrent protective device
- NFPA 110 Level 1 capability

Refer to G6-162 for additional controller features and accessories.



Decision-Maker[®] 6000 Paralleling Controller

Provides advanced control, system monitoring, and system diagnostics with remote monitoring capabilities for paralleling multiple generator sets.

- Paralleling capability to control up to 8 generators on an isolated bus with first-on logic, synchronizer, kW and kVAR load sharing, and protective relays
- Note: Parallel with other Decision-Maker® 6000 controllers only
- Digital display and keypad provide easy local data access
- Measurements are selectable in metric or English units
- Remote communication thru a PC via network or modem configuration
- Controller supports Modbus[®] protocol
- Integrated voltage regulator with ±0.25% regulation
- Built-in alternator thermal overload protection
- NFPA 110 Level 1 capability

Refer to G6-107 for additional controller features and accessories.

Modbus® is a registered trademark of Schneider Electric. BACnet® is a registered trademark of ASHRAE.

KOHLER

Standard Features

- Alternator Protection
- Battery Rack and Cables
- Customer Connection •
- (standard with Decision-Maker® 6000 controller only)
- Local Emergency Stop Switch ٠
- Oil Drain Extension
- Operation and Installation Literature

Available Options

Circuit Breakers

Type

Magnetic Trip

- 80% Thermal Magnetic Trip 100%
- Electronic Trip (LI)
 - Operation Electronic Trip with Manual

Rating

Electrically Operated (for paralleling)

- Short Time (LSI)
- Electronic Trip with
 - Ground Fault (LSIG)

Circuit Breaker Mounting

- Generator Mounted
- Remote Mounted
- Bus Bar (for remote mounted breakers) **Enclosures for Remote Mounted Circuit Breakers**
- NEMA 1
- NEMA 3R

Approvals and Listings

- CSA Certified
- UL 2200 Listing
- Hurricane Rated Enclosure
- IBC Seismic Certification
- California OSHPD Pre-Approval

Enclosed Unit

- Sound Enclosure Level 1 and Subbase Fuel Tank Packages
- Sound Enclosure Level 2 and Subbase Fuel Tank Packages
- U Weather Enclosure and Subbase Fuel Tank Packages

Open Unit

- Exhaust Silencer, Critical (kit: PA-354880)
- Flexible Exhaust Connector, Stainless Steel

Fuel System

Flexible Fuel Lines (Select rubber or stainless steel)

Controller

- Common Failure Relay
- (Decision-Maker® 6000 and APM603 controllers only) Dry Contact (isolated alarm)
- (Decision-Maker® 6000 controller only)
- Two Input/Five Output Module (APM402 controller only)
- Four Input/Fifteen Output Module (APM603 controller only)
- Remote Audiovisual Alarm Panel (Decision-Maker® 6000 controller only)
- Lockable Emergency Stop Switch
- Remote Emergency Stop Switch
- Remote Serial Annunciator Panel
- Run Relay (standard with APM603, optional with others)
- Manual Key Switch (APM603 controller only)
- Manual Speed Adjust (APM402 controller only)

Cooling System

- Block Heater, 2500 W, 90-120 V, 1 Ph
- Block Heater, 2500 W, 190-208 V, 1 Ph
- Block Heater, 2500 W, 210-240 V, 1 Ph
- Block Heater, 2500 W, 380- 480 V, 1 Ph Required for ambient temperatures below 0°C (32°F)

Radiator Duct Flange

Electrical System

- Generator Heater
- Batterv
- Battery Charger, Equalize/Float Type
- Battery Heater
- Paralleling System
- Voltage Sensing

Miscellaneous

- Air Cleaner, Heavy Duty
- ō Air Cleaner Restriction Indicator
- Crankcase Emissions Canister
- Engine Fluids Added
- Rated Power Factor Testing

Literature

- **General Maintenance**
- NFPA 110
- Overhaul
- Production

Warranty

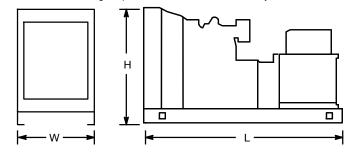
- 2-Year Basic Limited Warranty
- 5-Year Basic Limited Warranty
- 5-Year Comprehensive Limited Warranty

Dimensions and Weights

Overall Size, L x W x H, max., mm (in.):

3630 x 1425 x 1936 (142.9 x 56.1 x 76.2) 3883 (8560)

Weight (radiator model), wet, max., kg (lb.): Note: See ADV drawing for specific dimensions based on accessory selections.



NOTE: This drawing is provided for reference only and should not be used for planning installation. Contact your local distributor for more detailed information.

DISTRIBUTED BY:

© 2020 Kohler Co. All rights reserved.

G5-620 (400REOZJC) 2/21b