

Model: 400REOZJD

208-600 V

Diesel

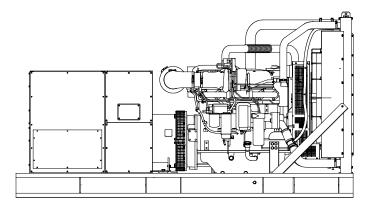


Tier 3 EPA-Certified for Stationary Emergency Applications

Ratings Range

60 Hz Standby: kW 315-410 kVA 394-513





Standard Features

- Kohler Co. provides one-source responsibility for the generating system and accessories.
- Approved for use with certified renewable Hydrotreated Vegetable Oil (HVO) / Renewable Diesel (RD) fuels compliant with EN15940 / ASTM D975.
- The generator set and its components are prototype-tested, factory-built, and production-tested.
- The 60 Hz generator set offers a UL 2200 listing.
- The generator set accepts rated load in one step.
- The 60 Hz emergency generator set meets NFPA 110, Level 1, when equipped with the necessary accessories and installed per NFPA standards.
- A one-year limited warranty covers all generator set systems and components. Two- and five-year extended limited warranties are also available.
- Alternator features:
 - The pilot-excited, permanent magnet (PM) alternator provides superior short-circuit capability.
 - The brushless, rotating-field alternator has broadrange reconnectability.
- Other features:
 - Kohler designed controllers for one-source system integration and remote communication. See Controllers on page 3.
 - The low coolant level shutdown prevents overheating (standard on radiator models only).
 - Integral vibration isolation eliminates the need for under-unit vibration spring isolators.
 - An electronic, isochronous governor delivers precise frequency regulation.
- Mount up to four circuit breakers to allow circuit protection of selected priority loads.

Generator Set Ratings

					Rise Rating	130°C Standby	
Alternator	Voltage	Ph	Hz	kW/kVA	Amps	kW/kVA	Amps
	120/208	3	60	400/500	1388	380/475	1318
	127/220	3	60	410/513	1345	390/488	1279
1111001	139/240	3	60	410/513	1233	400/500	1203
4M4021	220/380	3	60	315/394	598	315/394	598
	240/416	3	60	400/500	694	380/475	659
	277/480	3	60	410/513	616	405/506	609
	120/208	3	60	410/513	1423	410/513	1423
	127/220	3	60	410/513	1345	410/513	1345
EM4007	139/240	3	60	410/513	1233	410/513	1233
5M4027	220/380	3	60	405/506	769	405/506	769
	240/416	3	60	410/513	711	410/513	711
	277/480	3	60	410/513	616	410/513	616
	120/208	3	60	410/513	1423	410/513	1423
	127/220	3	60	410/513	1345	410/513	1345
EM4000	139/240	3	60	410/513	1233	410/513	1233
5M4028	220/380	3	60	410/513	779	410/513	779
	240/416	3	60	410/513	711	410/513	711
	277/480	3	60	410/513	616	410/513	616
4M4266	347/600	3	60	410/513	493	400/500	481
5M4272	347/600	3	60	410/513	493	410/513	493

RATINGS: All three-phase units are rated at 0.8 power factor. Standby Ratings: The standby rating is applicable to varying loads for the duration of a power outage. There is no overload capability for this rating. Ratings are in accordance with ISO-8528-1 and ISO-3046-1. Obtain technical information bulletin (TIB-101) for ratings guidelines, complete ratings definitions, and site condition derates. The generator set manufacturer reserves the right to change the design or specifications without notice and without any obligation or liability whatsoever.

Alternator Specifications

Specifications		Alternator
Туре		4-Pole, Rotating-Field
Exciter type		Brushless, Permanent- Magnet, Pilot Exciter
Leads: quantity,	type	10/12, Reconnectable 4, 600 V
Voltage regulate	or	Solid State, Volts/Hz
Insulation:		NEMA MG1
Material		Class H, Synthetic, Nonhygroscopic
Temperature rise		130°C, 150°C Standby
Bearing: quantit	ty, type	1, Sealed
Coupling		Flexible Disc
Amortisseur wir	ndings	Full
Rotor balancing		125%
Voltage regulation, no-load to full-load		Controller Dependent
One-step load acceptance		100% of Rating
Unbalanced load capability		100% of Rated Standby Current
Peak motor star	rting kVA:	(35% dip for voltages below)
480 V	4M4021 (12 lead)	1725
480 V 5M4027 (12 lead)		2200
480 V	5M4028 (10 lead)	2550
600 V	4M4266 (4 lead)	1300
600 V	5M4272 (4 lead)	1750

- NEMA MG1, IEEE, and ANSI standards compliance for temperature rise and motor starting.
- Sustained short-circuit current of up to 300% of the rated current for up to 10 seconds.
- Sustained short-circuit current enabling downstream circuit breakers to trip without collapsing the alternator field.
- Self-ventilated and dripproof construction.
- Superior voltage waveform from a two-thirds pitch stator and skewed rotor.
- Brushless alternator with brushless pilot exciter for excellent load response.

Application Data

Engine Electrical

Engine Specifications Engine manufacturer John Deere Engine model 6135HFG84A Engine type 4-Cycle, Turbocharged, Charge Air-Cooled Cylinder arrangement 6, Inline Displacement, L (cu. in.) 13.5 (824) Bore and stroke, mm (in.) 132 x 165 (5.2 x 6.5) Compression ratio 16.0:1 Piston speed, m/min. (ft./min.) 594 (1950) Main bearings: quantity, type 7, Replaceable Insert Rated rpm 1800 Max. power at rated rpm, kWm (BHP) 460 (617) Crankshaft material Forged Steel Valve material Intake/Exhaust Nickel-Chromium Head Chromium-Silicone Stem Governor: type, make/model JDEC Electronic L15 Isochronous Frequency regulation, no-load to full-load ±0.25% Frequency regulation, steady state Fixed Frequency Air cleaner type, all models Dry

Exhaust

Engine

Exhaust System	
Exhaust manifold type	Dry
Exhaust flow at rated kW, m ³ /min. (cfm)	74 (2606)
Exhaust temperature at rated kW, dry exhaust, $^{\circ}$ C ($^{\circ}$ F)	527 (981)
Maximum allowable back pressure, kPa (in. Hg)	Min. 4 (1.2) Max. 7.5 (2.2)
Engine exhaust outlet size, mm (in.)	See ADV drawing

Engine Electrical System	
Battery charging alternator:	
Ground (negative/positive)	Negative
Volts (DC)	24
Ampere rating	60
Starter motor rated voltage (DC)	24
Battery, recommended cold cranking amps (CCA):	
Qty., CCA rating each	Two, 925
Battery voltage (DC)	12
Fuel	
Fuel System	
Fuel supply line, min. ID, mm (in.)	13 (0.50)
Fuel return line, min. ID, mm (in.)	10 (0.38)
Max. lift, fuel pump: type, m (ft.)	Electronic 2.1 (6.8)
Max. fuel flow, Lph (gph)	191.3 (50.5)
Max. return line restriction, kPa (in. Hg)	35 (10.3)
Fuel prime pump	Electronic
Fuel filter	
Secondary	2 Microns @ 98% Efficiency
Primary	10 Microns
Water Separator	Yes

Recommended fuel Lubrication

Lubricating System	
Туре	Full Pressure
Oil pan capacity, L (qt.) §	40.0 (42.3)
Oil pan capacity with filter, L (qt.) §	42.0 (44.4)
Oil filter: quantity, type §	1, Cartridge
Oil cooler	Water-Cooled
§ Kohler recommends the use of Kohler	Genuine oil and filters.

#2 Diesel / HVO / RD

Application Data

Cooling

Radiator System	
Ambient temperature, °C (°F)*	50 (122)
Engine jacket water capacity, L (gal.)	18 (4.8)
Radiator system capacity, including engine, L (gal.)	67.2 (17.8)
Engine jacket water flow, Lpm (gpm)	400 (106)
Heat rejected to cooling water at rated kW, dry exhaust, kW (Btu/min.)	208 (11839)
Heat rejected to air charge cooler at rated kW, dry exhaust, kW (Btu/min.)	94 (5350)
Water pump type	Centrifugal
Fan diameter, including blades, mm (in.)	965 (38)
Fan, kWm (HP)	18 (24)
Max. restriction of cooling air, intake and discharge side of radiator, kPa (in. $\rm H_2O$)	0.125 (0.5)

 * Enclosure with internal silencer reduces ambient temperature capability by 5°C (9°F).

Operation Requirements

Air Requirements	
Radiator-cooled cooling air, m³/min. (scfm)†	435 (15400)
Cooling air required for generator set when equipped with city water cooling or remote radiator, based on 14°C (25°F) rise, m³/min. (cfm)†	297 (10500)
Combustion air, m ³ /min. (cfm)	28 (996)
Heat rejected to ambient air:	
Engine, kW (Btu/min.)	43 (2448)
Alternator, kW (Btu/min.)	40 (2277)

\dagger Air density = 1.20 kg/m³ (0.075 lbm/ft³)

Fuel Consumption**

Diesel, Lph (gph) at % load	Standby Rating
100%	116.9 (30.9)
75%	90.9 (24.0)
50%	63.8 (16.8)
25%	34.2 (9.0)

** Volumetric Fuel consumption is up to 4% higher when using HVO/RD than #2 ULSD.

Controllers



APM402 Controller

Provides advanced control, system monitoring, and system diagnostics for optimum performance and compatibility.

- Digital display and menu control provide easy local data access
- Measurements are selectable in metric or English units
- Remote communication thru a PC via network or serial configuration
- Controller supports Modbus® protocol
- Integrated hybrid voltage regulator with ±0.5% regulation
- Built-in alternator thermal overload protection
- NFPA 110 Level 1 capability

Refer to G6-161 for additional controller features and accessories.



APM603 Controller

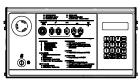
Provides advanced control, system monitoring, and system diagnostics for optimum performance and compatibility.

- 7-inch graphic display with touch screen and menu control provides easy local data access
- Measurements are selectable in metric or English units
- Paralleling capability to control up to 8 generators on an isolated bus with first-on logic, synchronizer, kW and kVAR load sharing, and protective relays

Note: Parallel with other APM603 controllers only

- Generator management to turn paralleled generators off and on as required by load demand
- Load management to connect and disconnect loads as required
- Controller supports Modbus® RTU, Modbus® TCP, SNMP and BACnet®
- Integrated voltage regulator with ±0.25% regulation
- Built-in alternator thermal overload protection
- UL-listed overcurrent protective device
- NFPA 110 Level 1 capability

Refer to G6-162 for additional controller features and accessories.



Decision-Maker® 6000 Paralleling Controller

Provides advanced control, system monitoring, and system diagnostics with remote monitoring capabilities for paralleling multiple generator sets.

- Paralleling capability to control up to 8 generators on an isolated bus with first-on logic, synchronizer, kW and kVAR load sharing, and protective relays
 - Note: Parallel with other Decision-Maker® 6000 controllers only
- Digital display and keypad provide easy local data access
 Measurements are selectable in metric or English units
- Remote communication thru a PC via network or modem configuration
- Controller supports Modbus® protocol
- Integrated voltage regulator with ±0.25% regulation
- Built-in alternator thermal overload protection
- NFPA 110 Level 1 capability

Refer to G6-107 for additional controller features and accessories.

Modbus® is a registered trademark of Schneider Electric.

BACnet® is a registered trademark of ASHRAE.



KOHLER CO., Kohler, Wisconsin 53044 USA Phone 920-457-4441, Fax 920-459-1646 For the nearest sales and service outlet in the US and Canada, phone 1-800-544-2444 KOHLERPower.com

Standard Features

- Alternator Protection
- Battery Rack and Cables
- Customer Connection (standard with Decision-Maker® 6000 controller only)
- Local Emergency Stop Switch
- Oil Drain Extension
- Operation and Installation Literature

Available Options

	Circuit Breakers		
	Туре		Rating
	Magnetic Trip		80%
H	Thermal Magnetic Trip Electronic Trip (LI)		100% Operation
_	Electronic Trip with		Manual
	Short Time (LSI)	$\bar{\Box}$	Electrically Operated (for paralleling)
	Electronic Trip with Ground Fault (LSIG)		
_	Circuit Breaker Mount	ing	
\exists	Generator Mounted Remote Mounted		
ä	Bus Bar (for remote mo	unte	d breakers)
	Enclosures for Remot	е М	ounted Circuit Breakers
	NEMA 1		
	NEMA 3R		
_	Approvals and Listing	S	
	CSA Certified UL 2200 Listing		
	Hurricane Rated Enclos	ııra	
	IBC Seismic Certificatio		
_	HCAI Pre-Approval		
	Enclosed Unit		
	Sound Enclosure Level	1 ar	nd Subbase Fuel Tank Packages
$\bar{\Box}$	Sound Enclosure Level	2 ar	nd Subbase Fuel Tank Packages
	Weather Enclosure and	Sub	base Fuel Tank Packages
	Open Unit		
	Exhaust Silencer, Critica	al (k	it: PA-354880)
	Flexible Exhaust Conne	ctor	, Stainless Steel
	Fuel System		
	Flexible Fuel Lines (Sel	ect r	ubber or stainless steel)
	Controller		
	Common Failure Relay		ADM600 controllers only)
_	Dry Contact (isolated al		APM603 controllers only)
_	(Decision-Maker® 6000		
	Two Input/Five Output N	/lodu	ule (APM402 controller only)
	Four Input/Fifteen Output	ut M	odule (APM603 controller only)
	Remote Audiovisual Ala (Decision-Maker® 6000		
	Lockable Emergency St	op S	Switch
	Remote Emergency Sto	p S	witch
	Remote Serial Annuncia	ator	Panel
	• •		PM603, optional with others)
	Manual Key Switch (AP	M60	3 controller only)

Block Heater, 2500 W, 90-120 V, 1 Ph Block Heater, 2500 W, 190-208 V, 1 Ph Block Heater, 2500 W, 210-240 V, 1 Ph Block Heater, 2500 W, 380-480 V, 1 Ph Required for ambient temperatures below 0°C (32°F) Radiator Duct Flange
Electrical System Generator Heater Battery Battery Charger, Equalize/Float Type Battery Heater
Paralleling System Voltage Sensing
Miscellaneous Air Cleaner, Heavy Duty Air Cleaner Restriction Indicator Crankcase Emissions Canister Engine Fluids Added Rated Power Factor Testing
Literature General Maintenance NFPA 110 Overhaul Production
Warranty

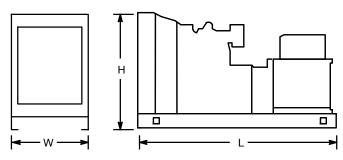
Cooling System

Dimensions and Weights

2-Year Basic Limited Warranty

5-Year Basic Limited Warranty
5-Year Comprehensive Limited Warranty

Overall Size, L x W x H, max., mm (in.): 3630 x 1425 x 1936 (142.9 x 56.1 x 76.2) Weight (radiator model), wet, max., kg (lb.): 3883 (8560)



NOTE: This drawing is provided for reference only and should not be used for planning installation. Contact your local distributor for more detailed information.

DISTRIBUTED BY: