

Model: KG180

208-600 V

Gas

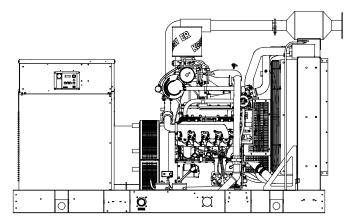


## EPA-Certified for Stationary Emergency Applications

## **Ratings Range**

 Standby:
 kW
 120-144
 105-180

 kVA
 150-180
 105-225



# **Generator Set Ratings**

				Natura 130°C		LP 0 130°C	
				Standby	Rating	Standby	Rating
Alternator	Voltage	Ph	Hz	kW/kVA	Amps	kW/kVA	Amps
	120/208	3	60	150/188	522	150/188	522
	127/220	3	60	160/200	525	150/188	494
	120/240	3	60	150/188	453	150/188	453
	220/380	3	60	140/175	266	140/175	266
	254/440	3	60	160/200	263	150/188	247
4S12X	277/480	3	60	180/225	271	150/188	227
40127	347/600	3	60	170/212	204	150/188	181
	115/200	3	50	140/175	506	120/150	434
	110/220	3	50	136/170	447	120/150	394
	220/380	3	50	136/170	259	120/150	228
	230/400	3	50	140/175	253	120/150	217
	240/416	3	50	144/180	250	120/150	209
	120/208	3	60	180/225	625	150/188	522
	127/220	3	60	180/225	591	150/188	494
	120/240	3	60	180/225	542	150/188	453
	220/380	3	60	165/206	313	150/188	286
	254/440	3	60	180/225	296	150/188	247
4S13X	277/480	3	60	180/225	271	150/188	227
40107	347/600	3	60	180/225	217	150/188	181
	115/200	3	50	144/180	520	120/150	434
	110/220	3	50	144/180	473	120/150	394
	220/380	3	50	144/180	274	120/150	228
	230/400	3	50	144/180	260	120/150	217
	240/416	3	50	144/180	250	120/150	209

### **Standard Features**

- Kohler Co. provides one-source responsibility for the generating system and accessories.
- The generator set and its components are prototype-tested, factory-built, and production-tested.
- The 60 Hz generator set offers a UL 2200 listing.
- The generator set accepts rated load in one step.
- The 60 Hz generator set meets NFPA 110, Level 1, when equipped with the necessary accessories and installed per NFPA standards.
- A one-year limited warranty covers all generator set systems and components. Two- and five-year extended limited warranties are also available.
- Alternator features:
  - The unique Fast-Response® X excitation system delivers excellent voltage response and short-circuit capability using a rare-earth, permanent magnet (PM)-excited alternator. (For 4S12X and 4S13X Alternators)
  - The unique Fast-Response® II excitation system delivers excellent voltage response and short-circuit capability using a permanent magnet (PM)-excited alternator.
     (For 4UA13 Alternators)
  - The brushless, rotating-field alternator has broadrange reconnectability.
- Natural gas, LP gas, and dual fuel models are available.
- Dual fuel model features:
  - Natural gas is the primary fuel. Automatically transfers back to primary fuel when LPG fuel becomes low or generator stops and restarts.
  - The patent pending reset box on the generator provides the ability to manually transfer back to natural gas.
  - The natural gas rating is available when running on natural gas.
  - APM603 controller provides load shed for automatic derate to LPG ratings to prevent an overload condition.



# **Generator Set Ratings, continued**

Alternator	Voltage	Ph	Hz	Natural Gas 130°C Rise Standby Rating kW/kVA Amps		LP G 130°C Standby kW/kVA	Rise
	120/208	3	60	180/225	625	150/188	522
	127/220	3	60	180/225	591	150/188	494
	120/240	1	60	180/180	750	150/150	625
	120/240	3	60	180/225	542	150/188	453
	220/380	3	60	180/225	342	150/188	286
	254/440	3	60	180/225	296	150/188	247
	277/480	3	60	180/225	271	150/188	227
4UA13	347/600	3	60	180/225	217	150/188	181
	115/200	3	50	144/180	520	120/150	434
	110/220	3	50	144/180	473	120/150	394
	220/380	3	50	144/180	274	120/150	228
	230/400	3	50	144/180	260	120/150	217
	240/416	3	50	144/180	250	120/150	209

RATINGS: All three-phase units are rated at 0.8 power factor. All single-phase units are rated at 1.0 power factor. Standby Ratings: The standby rating is applicable to varying loads for the duration of a power outage. There is no overload capability for this rating. Ratings are in accordance with ISO-8528-1 and ISO-3046-1. Obtain technical information bulletin (TIB-101) for ratings guidelines, complete ratings definitions, and site condition derates. The generator set manufacturer reserves the right to change the design or specifications without notice and without any obligation or liability whatsoever.

# **Alternator Specifications**

Specifications		Alternator	
Manufacturer		Kohler	
Type		4-Pole, Rotating-Field	
Exciter type		Brushless, Rare-Earth	
		Permanent Magnet	
Leads: quantity,	type		
4SX, 4UA		12, Reconnectable	
Voltage regulator	or	Solid State, Volts/Hz	
Insulation:		NEMA MG1	
Material		Class H	
Temperature	e rise	130°C, Standby	
Bearing: quantit	y, type	1, Sealed	
Coupling		Flexible Disc	
Amortisseur win	ndings	Full	
Voltage regulation	on, no-load to full-load	Controller Dependent	
One-step load a	cceptance	100% of Rating	
Unbalanced loa	d capability	100% of Rated Standby	
		Current	
Peak motor starting kVA:		(35% dip for voltages below)	
480 V	4S12X (12 lead)	480 (60 Hz)	
480 V	4S13X (12 lead)	570 (60 Hz)	
480 V	4UA13 (12 lead)	960 (60 Hz)	

- NEMA MG1, IEEE, and ANSI standards compliance for temperature rise and motor starting.
- Sustained short-circuit current of up to 300% of the rated current for up to 10 seconds.
- Sustained short-circuit current enabling downstream circuit breakers to trip without collapsing the alternator field.
- Self-ventilated and dripproof construction.
- Windings are vacuum-impregnated with epoxy varnish for dependability and long life.
- Superior voltage waveform from a two-thirds pitch stator and skewed rotor.

# **Application Data**

### **Engine**

Engine Specifications	60Hz	50Hz
Manufacturer	Kol	hler
Engine: model, type		DGS, 10.3 L,
	4-Cycle, Turbocharged and Aftercooled	
Cylinder arrangement	V	-8
Displacement, L (cu. in.)	10.3	(632)
Bore and stroke, mm (in.)	116.8 x 120.	6 (4.6 x 4.7)
Compression ratio	9.3	3:1
Piston speed, m/min. (ft./min.)	434.3	(1425)
Main bearings: quantity, type	5, Tri-Metal	
Rated rpm	1800	1500
Max. power at rated rpm (NG), kW (HP)	245 (330)	196 (263)
Max. power at rated rpm (LPG), kW (HP)	195 (262)	156 (209)
Cylinder head material	Cast	Iron
Piston type and material	Dished To	p Forged
	Alum	inum
Crankshaft material	Forge	d Steel
Valve (exhaust) material	Inconel	
Governor type	Electronic	
Frequency regulation, no-load to full-load	Isochr	onous
Frequency regulation, steady state	±0.7	75%
Frequency	Fix	red
Air cleaner type, all models	D	ry

#### **Exhaust**

		·
Exhaust System	60Hz	50Hz
Exhaust manifold type	D	ry
Exhaust flow at rated kW, m <sup>3</sup> /min. (cfm)	38.6 (1364)	29.1 (1028)
Exhaust temperature at rated kW, dry exhaust, °C (°F)	764 (1407)	687 (1269)
Maximum allowable overall back pressure, kPa (in. Hg)	19.8 (5.87)	5.85 (1.74)
Maximum allowable back pressure after catalyst, kPa (in. Hg)	14.3 (4.24)	4.2 (1.25)
Exhaust outlet size at engine hookup, mm (in.)	Flanged Out	et at Catalyst / drawing

## **Application Data**

### **Engine Electrical**

Engine Electrical System	60Hz	50Hz
Ignition system	Coil Pack	
Battery charging alternator:		
Ground (negative/positive)	Neg	ative
Volts (DC)	1	2
Ampere rating	13	30
Starter motor rated voltage (DC)	12	
Battery, recommended cold cranking amps (CCA):		
Qty., rating for - 18°C (0°F)	one,	925
Battery voltage (DC)	1	2
E I		

#### Fuel

**Fuel System** 

<b>,</b>		~~
Fuel type		s, LP Gas, or I Fuel
Fuel supply line inlet	21	NPT
Natural gas, LPG, and Dual fuel supply		
pressure, kPa (in. H <sub>2</sub> O)	1.74-2.	74 (7-11)
Fuel Composition Limits *	Nat. Gas	LP Gas
Methane, % by volume	90 min.	-
Ethane, % by volume	4.0 max.	-
Propane, % by volume	1.0 max.	85 min.
Propene, % by volume	0.1 max.	5.0 max.
C <sub>4</sub> and higher, % by volume	0.3 max.	2.5 max.
Sulfur, ppm mass	25 ו	max.
Lower heating value,		
MJ/m <sup>3</sup> (Btu/ft <sup>3</sup> ), min.	33.2 (890)	84.2 (2260)

60Hz

50Hz

\* Fuels with other compositions may be acceptable. If your fuel is outside the listed specifications, contact your local distributor for further analysis and advice.

#### Lubrication

Lubricating System	60Hz	50Hz		
Туре	Full Pre	essure		
Oil pan capacity, L (qt.) §	11.3	(12)		
Oil pan capacity with filter, L (qt.) §	ty with filter, L (qt.) § 15.1 (16)			
Oil filter: quantity, type §	1, Car	tridge		
Kohler recommends the use of Kohler Genuine oil and filters.				

#### Cooling

Radiator System	60Hz	50Hz
Ambient temperature, °C (°F) *	50 (	122)
Engine jacket water capacity, L (gal.)	11 (	2.9)
Radiator system capacity, including		
engine, L (gal.)	34	(9)
Engine jacket water flow, Lpm (gpm)	219 (58)	182 (48)
Heat rejected to cooling water at rated		
kW, dry exhaust, kW (Btu/min.)	98 (5573)	99 (5630)
Heat rejected to charge cooling air at		
rated kW, dry exhaust, kW (Btu/min.)	20.1 (1143)	20.6 (1171)
Heat rejected to engine oil at rated kW,		
dry exhaust, kW (Btu/min.)	19.6 (1114)	18 (1023)
Water pump type	Centr	rifugal
Fan diameter, including blades, mm (in.)	900	(35.4)
Fan, kWm (HP)	15 (20.1)	9 (12)
Max. restriction of cooling air, intake and		
discharge side of radiator, kPa (in. H <sub>2</sub> O)	0.125	5 (0.5)

 Enclosure with enclosed silencer reduces ambient temperature capability by 5°C (9°F).

#### **Operation Requirements**

 $\dagger$  Air density = 1.20 kg/m<sup>3</sup> (0.075 lbm/ft<sup>3</sup>)

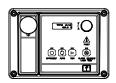
Air Requirements	60Hz	50Hz
Radiator-cooled cooling air,		
m <sup>3</sup> /min. (scfm) †	331 (11700)	275 (9700)
Combustion air, m <sup>3</sup> /min. (cfm)	12.74 (450)	9.77 (345)
Heat rejected to ambient air:		
Engine, kW (Btu/min.)	53.4 (3036)	36.5 (2076)
Alternator, kW (Btu/min.)	16 (910)	13.8 (785)

Fuel Consumption ‡	60Hz	50Hz
Natural Gas, m <sup>3</sup> /hr. (cfh) at % load	Standby	Ratings
100%	62 (2188)	47.4 (1674)
75%	48.6 (1716)	37.3 (1317)
50%	35.2 (1245)	27.2 (961)
25%	21.9 (773)	17.1 (604)
0%	8.5 (301.5)	7.0 (248)
LP Gas, m <sup>3</sup> /hr. (cfh) at % load	Standby Ratings	
100%	23.5 (829)	18.9 (669)
75%	18.5 (654)	12.6 (443)
50%	13.6 (479)	9.3 (327)
25%	8.6 (304)	6.8 (239)
0%	3.7 (129)	2.8 (100)

\* Nominal fuel rating: Natural gas, 37 MJ/m³ (1000 Btu/ft.³) LP vapor, 93 MJ/m³ (2500 Btu/ft.³)

LP vapor conversion factors:  $8.58 \text{ ft.}^3 = 1 \text{ lb.}$   $0.535 \text{ m}^3 = 1 \text{ kg.}$  $36.39 \text{ ft.}^3 = 1 \text{ gal.}$ 

#### **Controllers**



#### APM402 Controller

Provides advanced control, system monitoring, and system diagnostics for optimum performance and compatibility.

- Digital display and menu control provide easy local data access
- Measurements are selectable in metric or English units
- Remote communication thru a PC via network or serial configuration
- Controller supports Modbus® protocol
- Integrated hybrid voltage regulator with ±0.5% regulation
- Built-in alternator thermal overload protection
- NFPA 110 Level 1 capability

Refer to G6-161 for additional controller features and accessories.



#### **APM603 Controller**

Provides advanced control, system monitoring, and system diagnostics for optimum performance and compatibility.

- 7-inch graphic display with touch screen and menu control provides easy local data access
- Measurements are selectable in metric or English units
- Load management to connect and disconnect loads as required
- Controller supports Modbus® RTU, Modbus® TCP, SNMP and BACnet®
- Integrated voltage regulator with ±0.25% regulation
- Built-in alternator thermal overload protection
- UL-listed overcurrent protective device
- NFPA 110 Level 1 capability

Refer to G6-162 for additional controller features and accessories.

Modbus® is a registered trademark of Schneider Electric.



KOHLER CO., Kohler, Wisconsin 53044 USA Phone 920-457-4441, Fax 920-459-1646 For the nearest sales and service outlet in the US and Canada, phone 1-800-544-2444 KOHLERPower.com

#### Standard Features • Air Restriction indicator Alternator Protection

- Battery Rack and Cables
- Closed Crankcase Ventilation (CCV) Filter Dual Fuel Reset Box (standard on dual fuel models)
- Gas Fuel System (includes fuel mixer, electronic secondary gas regulator, gas solenoid valve, and flexible fuel line between the engine and the skid-mounted fuel system components)
- Integral Vibration isolation
- Local Emergency Stop Switch
- Oil Drain Extension
- Operation and Installation Literature
- Open Unit Accessory Kit (Duct Flange, Stone Guard, and Three-Way Exhaust Catalyst)

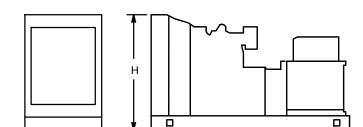
### **Available Options**

	Circuit Breakers		
	Туре		Rating
ā	Magnetic Trip Thermal Magnetic Trip Electronic Trip (LI) Electronic Trip with Short Time (LSI)		80% 100% <b>Operation</b> Manual
	Electronic Trip with Ground Fault (LSIG)		Electrically Operated (for par- eling)
	Circuit Breaker Mounting Generator Mounted Remote Mounted Bus Bar (for remote mounted b Enclosures for Remote Moun NEMA 1		•
_	NEMA 3R		
<u> </u>	Approvals and Listings CSA Approval IBC Seismic Certification UL 2200 Listing / cUL Genset L Hurricane Rated Enclosure (Av Sound Enclosure Only)		•
	Enclosed Unit Sound Enclosure (with enclose Weather Enclosure (with enclose		
	<b>Open Unit</b> Exhaust Silencer, Critical		
<u> </u>	Fuel System Dual Fuel NG/LPG (automatic of Flexible Fuel Line Fuel Filter Kit Secondary Gas Solenoid Valve		,
000000000	Controller Failure Relay w/Harness,1 Fau Four Input/Fifteen Output Modu Local Emergency Stop Switch Lockable Emergency Stop Manual Key Switch (APM603 c Manual Speed Adjust (APM402 Paralleling, Gen Mounted EOB Paralleling, Remote Mounted E Remote Annunciator Panel Run, Relay, 12 V	It (A ile ontre cor (AP	PM603 controller only)  oller only)  ntroller only)  M603 controller only)

Two Input/Five Output Module (APM402 controller only)

	Block Heater, 1500 W, 120 V Block Heater, 1500 W, 240 V Required for ambient temperatures below 10°C (50°F)
	Electrical System Battery Battery Charger (6A or 10A) Temperature Compensation for 10A Battery Charger Battery Heater, 120V Alternator Strip Heater Basic Electrical package (Includes 30 A terminal strip, DC light switch, 20 A, 240 VAC receptacle , and 20 A, 120 VAC GFI receptacles.)
	Miscellaneous Certified Test Report
	Engine Fluids (oil and coolant) Added
_	Rodent Guards Skid End Caps
	Literature General Maintenance NFPA 110 Overhaul Production
	Warranty 2-Year Basic Limited Warranty
	5-Year Basic Limited Warranty
	5-Year Comprehensive Limited Warranty
Ц	10-Year Extended Warranty
П	Other Options

**Cooling System** 



2800 x 1340 x 1809 (110.2 x 52.8 x 71.2)

2030 (4480)

NOTE: This drawing is provided for reference only and should not be used for planning installation. Contact your local distributor for more detailed information.

DISTRIBUTED BY:

© 2020 Kohler Co. All rights reserved.

**Dimensions and Weights** Overall Size, L x W x H, mm (in.):

Weight (radiator model), wet, kg (lb.):